# **SENATOR**

# CHEMISTRY

# CHEMISTRY FIXED HEIGHT

Chemistry is a range of workstations designed to facilitate flexibility and diversity demanded by modern working environments. Twin beam design provides the modular bench system with additional rigidity for a well-supported work surface. Chemistry Fixed Height workstations are ordered as starter or as add on desks, available in stand alone, in-line or back to back configurations with a choice of leg styles, either goal post or 'O' legs.

### PRODUCT SPECIFICATION

# **CHEMISTRY FIXED HEIGHT**

### STANDARD FEATURES

- 2" square Steel tube legs with seamless mitred corners
- 1/4" shadow gap between top and frame
- · Universally sized Steel dual crossrails
- · Adjustable leveling feet
- · Scalloped cable access
- 1" TFL rectangular tops or 1" TFL 120° tops

### SPECIFIABLE FEATURES

In-line or back to back frames

### OPTIONAL FEATURES

- · Rectangular desk end meeting tops
- · Desk end storage
- Rectangular returns
- · Universal screens
- · Height adjustable blocks for fixed desk
- Modesty panels
- · Hinged cable trays
- Single cable riser, mid leg cable riser, and double cable risers.

### **OPTIONAL ACCESSORIES**

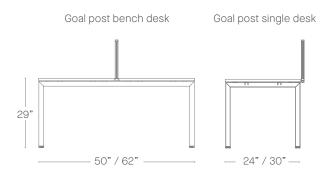
- Monitor arms
- PU Desk accessories
- Desk top accessories
- · CPU holders
- · Electrical accessories

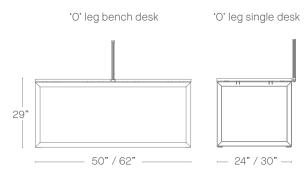
### PERFORMANCE STANDARDS

Designed to conform to and where applicable is tested to the following standards:

- BIFMA X5.5 x2014
- SCS-EC10.3-2014 v. 3.0 Indoor Advantage Gold

# **DIMENSIONS**







Rectangular Widths. 48"-78" Depths. 24" & 30"



Return Widths. 30" - 48" Depth. 24"



120° Widths. 48" Depth. 24" & 30"



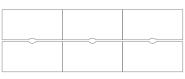
3 Person 120°

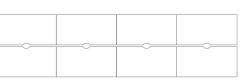


2 Person



4 Person





6 Person 8 Person

# CHEMISTRY FIXED HEIGHT WITH GOAL POST LEG

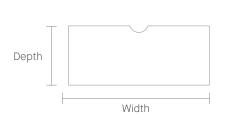


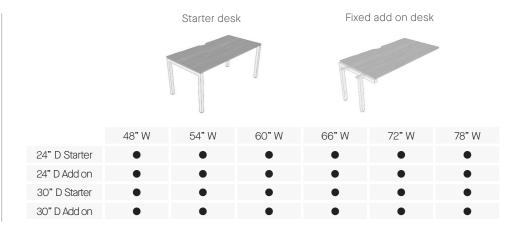
# CHEMISTRY FIXED HEIGHT WITH GOAL POST LEG

AvailableNot available

# Single Desk with Goal Post Leg

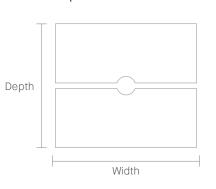


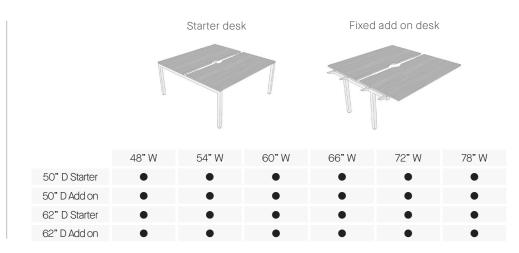




# Back to Back Bench with Goal Post Leg

50" & 62" depths





### Desk Return with Goal Post Leg

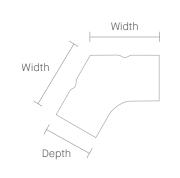




Goal post leg

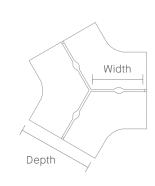
# Modesty Panel TFL modesty panel complete with cable tray Height Width 48" W 54" W 60" W 66" W 72" W 78" W Fixed (14.5" high)

### 120° Single Desk with Goal Post Leg





### 120° 3 Person Cluster with Goal Post Leg





# **CHEMISTRY FIXED HEIGHT WITH 'O' LEG**

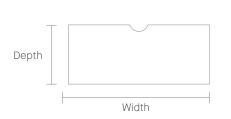


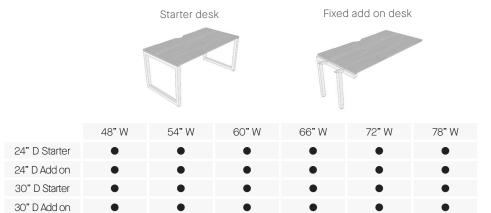
# **CHEMISTRY FIXED HEIGHT WITH 'O' LEG**

AvailableNot available



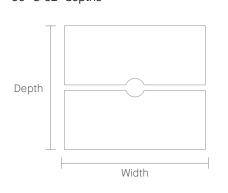


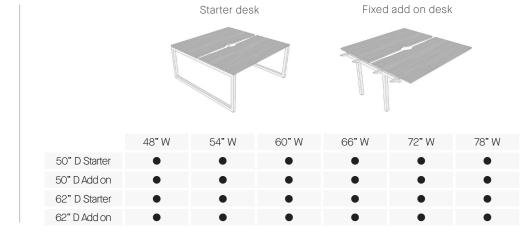




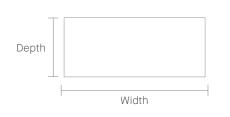
# Back to Back Bench with 'O' Leg

50" & 62" depths



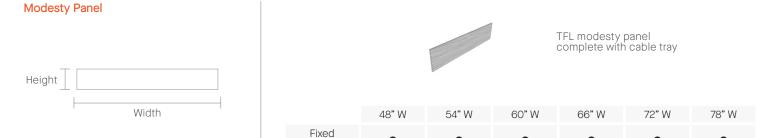


### Desk Return with 'O' Leg



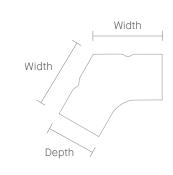


'O' leg



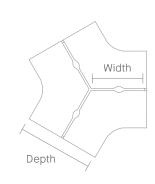
(14.5" high)

### 120° Single Desk with 'O' Leg





# 120° 3 Person Cluster with 'O' Leg





# **CHEMISTRY GOAL POST & 'O' LEG FIXED HEIGHT**

AvailableNot available

# Height Adjuster Blocks



Set of desk height adjustment blocks. Available in 1", 2" and 3".

1" H	2" H	3" H
•	•	•

### Cable Trays





Single cable tray

Double cable tray

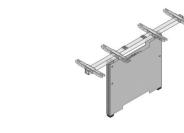
39" W	48" W	54" W	60" W	66" W	72" W	78" W
•	•	•	•	•	•	•

### Cable Risers





Double cable riser

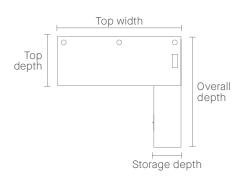


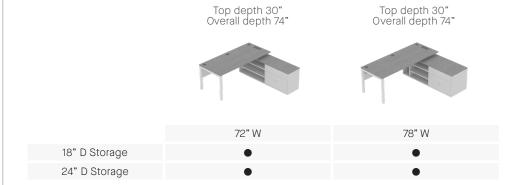
Mid leg cable riser

# CHEMISTRY GOAL POST & 'O' LEG FIXED HEIGHT

AvailableNot available

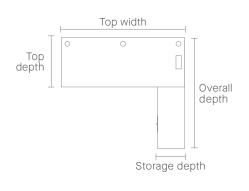
### **Executive Desk with Goal Post Leg**

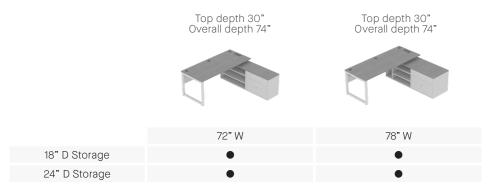




Comes complete with modesty panel, integrated cable management, and letter filing


### Executive Desk with 'O' Leg





Comes complete with modesty panel, integrated cable management, and letter filing

# CHEMISTRY SINGLE FIXED HEIGHT DESK



### **WORK SURFACES**

On single benches one top is supplied per starter or add on desk.



Chemistry tops are available in 24" or 30" depths and lengths of 48", 54", 60", 66", 72", and 78".

Tops are available in TFL with a scallop in the back for cable access.

TFL tops have a 2mm laser edge band all around.



### **FRAMEWORK**



### Goal Post End Legs

Single End Legs are 24" or 30" wide. Each end leg has spigots protruding from the frame to allow the beam to be bolted into place. Adjustable feet come standard.



### Goal Post Leg Returns

Chemistry returns attach to the desk framework to add additional work space. They are available at a depth of 24" and at lengths of 30", 36", 42", and 48".



### 'O' Leg End Legs

Single End Legs are 24" or 30" wide. Each end leg has spigots protruding from the frame to allow the beam to be bolted into place. Adjustable feet come standard.



### 'O' Leg Returns

Chemistry returns attach to the desk framework to add additional work space. They are available at a depth of 24" and at lengths of 30", 36", 42", and 48".

### **FRAMEWORK**



### Mid Legs

Mid legs are used to connect starter desks and add on desks. They have double sided spigots to attach beams to both sides. Adjustable feet come standard.



### Beams

Beams are metal box tubes used to connect the legs together. They bolt at each end to the spigots and also through to the

Beams come in lengths of 48", 54", 60", 66", 72", and 78".



Available to provide more privacy and hang accessories. The screens are attached at the back of the desk underneath the top.

Fabric, TFL, and acrylic screen options are available. Screens also come in desk end and floor standing configurations.

### MODESTY PANEL



The Modesty Panel is a 3/4" thick TFL panel that is attached to the front framework to provide visual privacy below the work surface. The Modesty Panel comes complete with a cable tray for wire management and organization.


### **CABLE MANAGEMENT**



### Cable Trays

Power blocks are bolted / screwed directly to the tray.

Helps to improve safety and keep the under desk space tidy.




### Single Cable Risers

Steel cable risers are used with cable trays and attached to either end of the tray.

Allows power cables to be taken neatly up from the floor

### CHEMISTRY EXECUTIVE DESKING - STORAGE



18" deep storage unit comes complete with 1x personal drawer, 1x filing drawer and open storage with shelves.

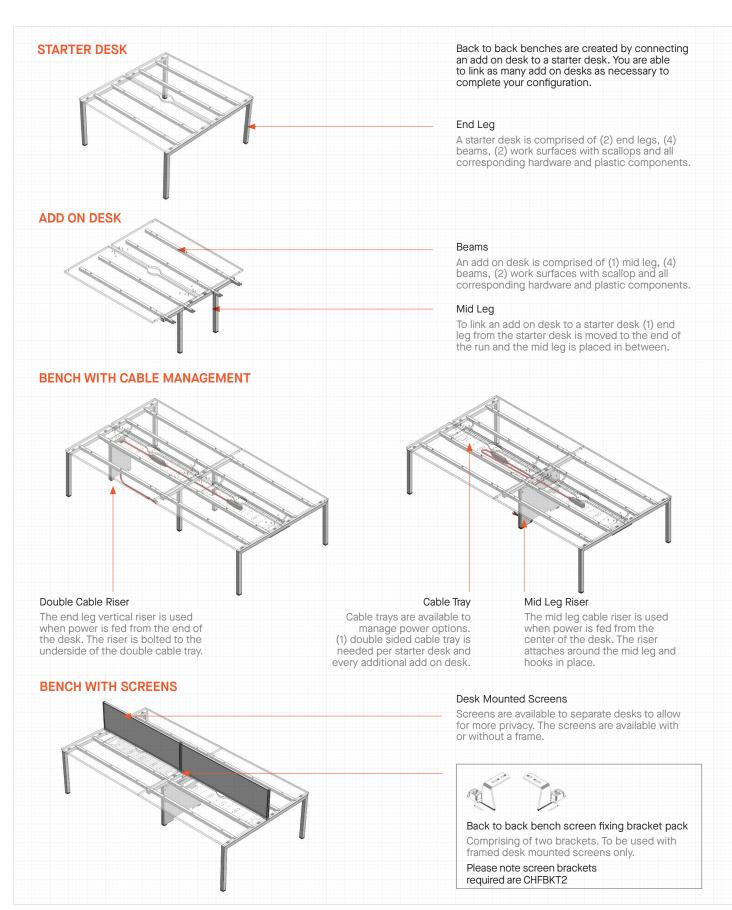


24" deep storage unit comes complete with 1x personal drawer, 1x filing drawer, open storage with shelves and a cubby for desktop computers with port hole access.



Filing drawer comes complete with filing cradle to support letter filing.

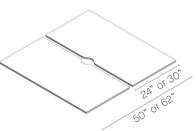
# CHEMISTRY BACK TO BACK FIXED HEIGHT BENCH



### **WORK SURFACES**

On back to back benches two tops are supplied.

Back to back configurations will result in 50"/62" overall depths due to the 2" central gap for cable access.



Chemistry tops are available in 24" or 30" depths and lengths of 48", 54", 60", 66", 72", and 78".

Tops are available in TFL with a scallop in the back for cable access.

TFL tops have a 2mm laser edge band all around.



### **FRAMEWORK**



### Goal Post End Legs

End Legs are 50" or 62" wide. Each End leg has spigots protruding from the frame to allow the beams to be bolted into place. Adjustable feet come standard.



### Goal Post Leg Returns

Chemistry returns attach to the desk framework to add additional work space. They are available at a depth of 24" and at lengths of 30", 36", 42", and 48".



### 'O' Leg End Legs

End Legs are 50" or 62" wide. Each End leg has spigots protruding from the frame to allow the beams to be bolted into place. Adjustable feet come standard.



### 'O' Leg Returns

Chemistry returns attach to the desk framework to add additional work space. They are available at a depth of 24" and at lengths of 30", 36", 42", and 48".

### **FRAMEWORK**



### Mid Legs

Mid legs are used to connect starter desks and add on desks. They have double sided spigots to attach beams to both sides and come with adjustable feet as standard.



### Beams

Beams are metal box tubes used to connect the legs together. They bolt at each end to the spigots and also through to the top.

Beams come in lengths of 48", 54", 60", 66", 72", and 78".





Available to provide more privacy and hang accessories. The screens are attached at the back of the desk underneath the top.

Fabric, TFL, glass, and acrylic screen options are available. Screens also come in desk end and floor standing configurations.

### **CABLE MANAGEMENT**



### Double Cable Trays

Cable trays hang between the beams of the desk on brackets.

These allow for the power blocks to be attached directly to the cable tray and house the loose cables.



### Double Cable Risers

End leg cable risers are used with cable trays and attached to the end of the tray.

Allows power cables to be taken neatly up from the floor.

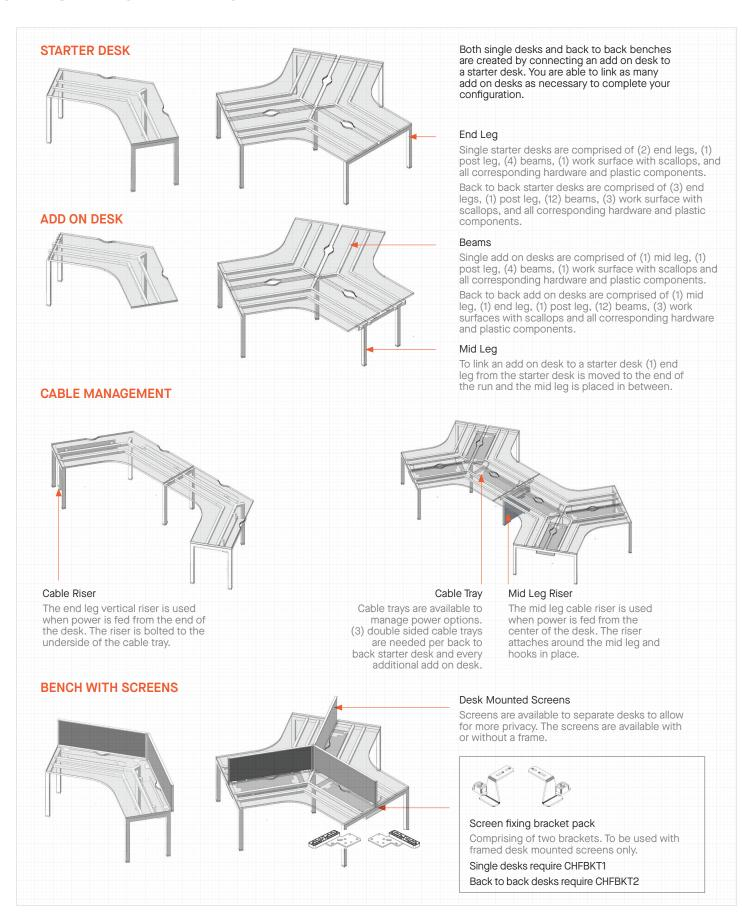


### Double Cable Risers

When a mid leg is used an optional mid leg cable riser is available to transfer cables up to the center of the bench.

This is clamped around each side of the mid leg to hide all cables inside.

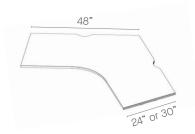
# **CHEMISTRY 120° FIXED HEIGHT**



### **WORK SURFACES**

On 120 degree single desks, one top is supplied. For back to back benches, three tops are supplied.

Back to back configurations will result in 50"/62" overall depths due to the 2" central gap for cable access.



Chemistry 120 degree tops are available in 24" or 30" depths and come with a 48" length.

Tops are available in TFL with a scallop in the back for cable access.

TFL tops have a 2mm laser edge band all around.



### **FRAMEWORK**



### Goal Post End Legs

End Legs are 24" or 30" wide on single desks, and 50" or 62" wide on back to back desks. Each End leg has spigots protruding from the frame to allow the beams to be bolted into place. Adjustable feet come standard.



### 'O' Leg End Legs

End Legs are 24" or 30" wide on single desks, and 50" or 62" wide on back to back desks. Each End leg has spigots protruding from the frame to allow the beams to be bolted into place. Adjustable feet come standard.

### **FRAMEWORK**



### Mid Legs

Mid legs are used to connect starter desks and add on desks. They have double sided spigots to attach beams to both sides and come with adjustable feet as standard.



### Beams

Beams are metal box tubes used to connect the legs together. They bolt at each end to the spigots and also through to the top.





Available to provide more privacy and hang accessories. The screens are attached at the back of the desk underneath the top

Fabric, TFL, and acrylic screen options are available on single desks and back to back benches. Screens also come in desk end and floor standing configurations. One 3 way linking post is recommended with each single or back to back desk when screens are specified.

### **CABLE MANAGEMENT**




### Cable Trays

Cable trays hang between the beams of the desk on brackets.

These allow for the power blocks to be attached directly to the cable tray and house the loose cables.

On a single 120 degree desk, please specify two 39" single cable trays. If ordering a 120 degree back to back desk, please specify three 48" double cable trays.



# Cable Risers

End leg cable risers are used with cable trays and attached to the end of the tray.

Allows power cables to be taken neatly up from the floor.

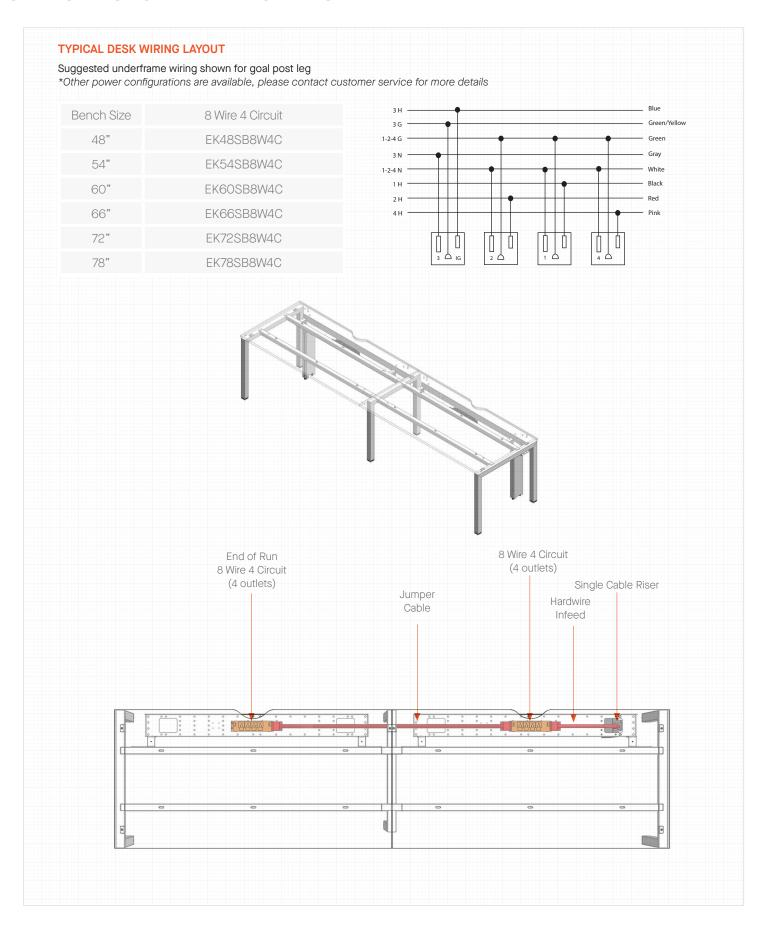


### Mid Leg Cable Riser

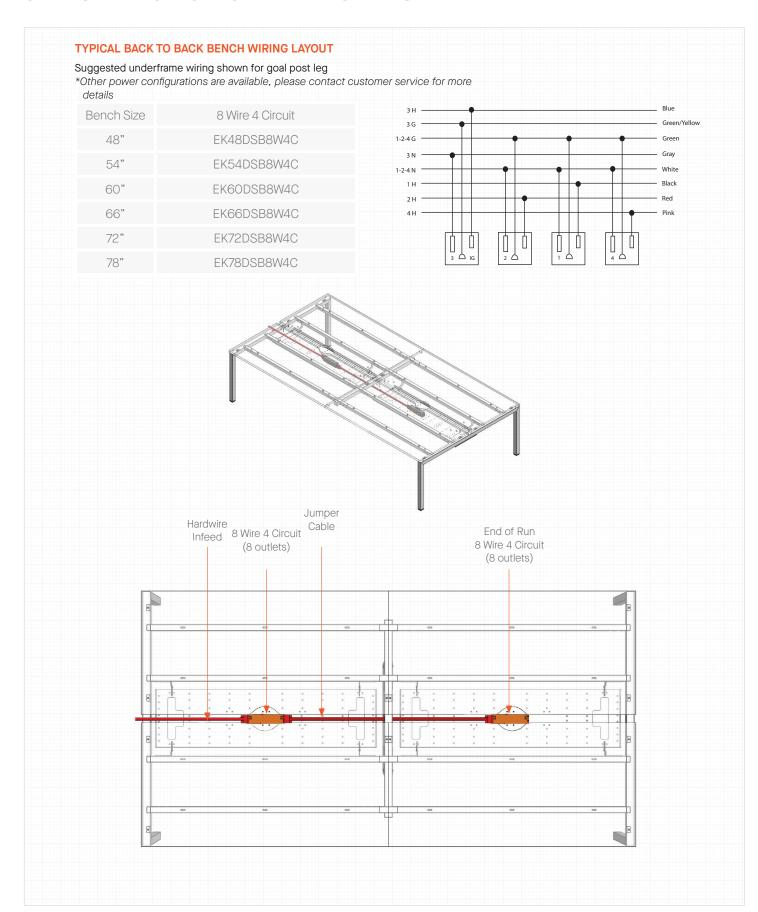
On back to back benches when a mid leg is used, an optional mid leg cable riser is available to transfer cables up to the center of the

This is clamped around each side of the mid leg to hide all cables inside. WIRING DIAGRAM
WIRING DIAGRAM

# CHEMISTRY SINGLE FIXED HEIGHT DESK

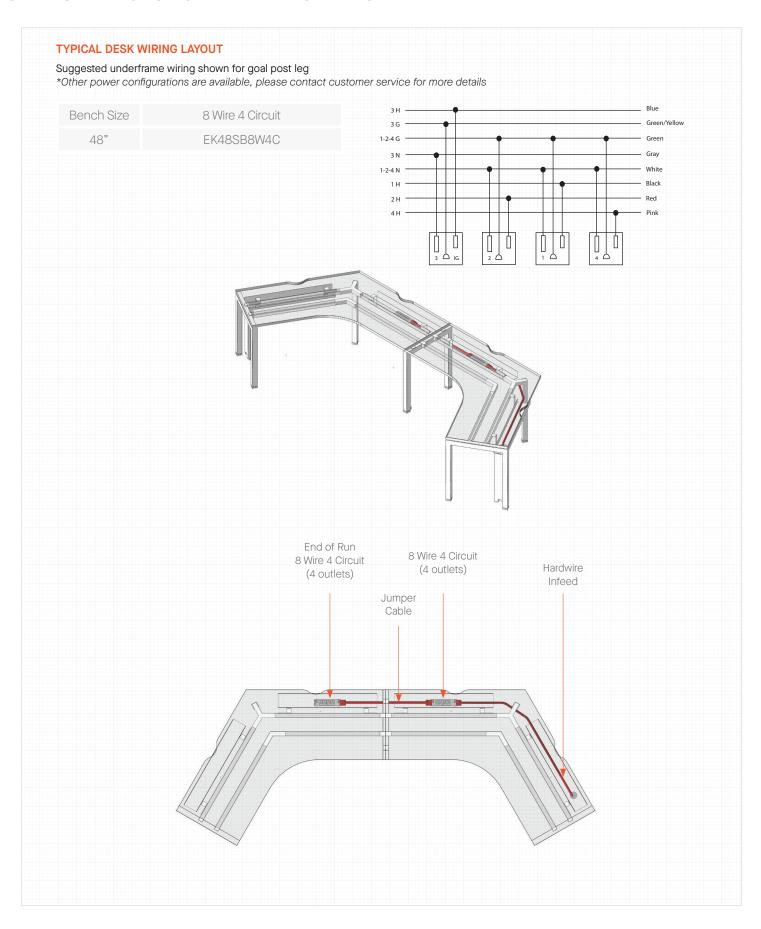


# CHEMISTRY BACK TO BACK FIXED HEIGHT DESK

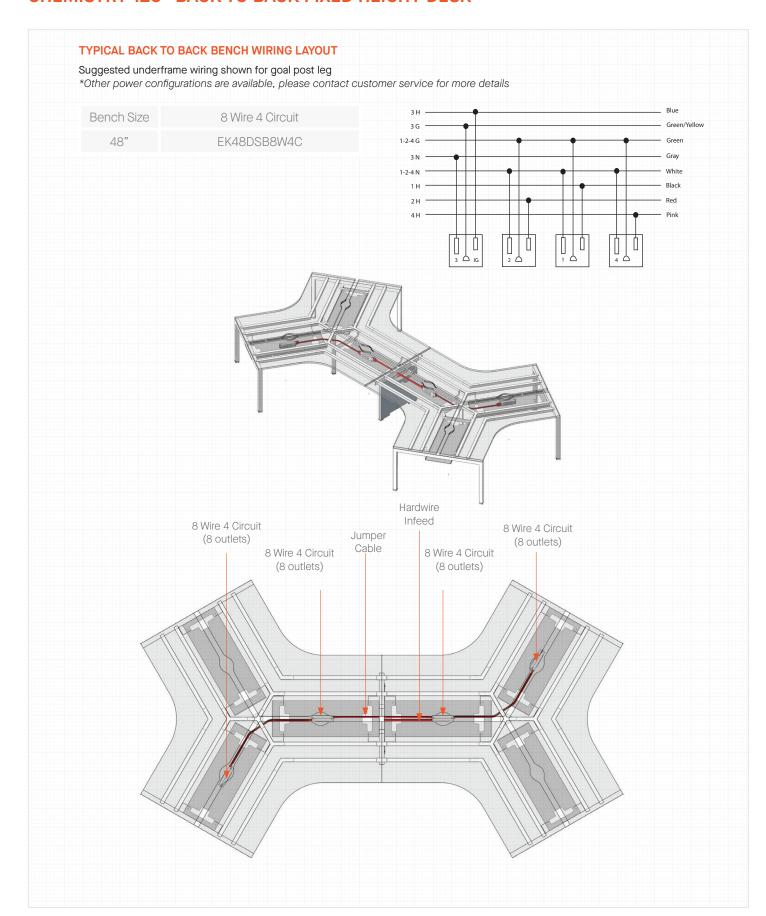


WIRING DIAGRAM
WIRING DIAGRAM

# CHEMISTRY 120° SINGLE FIXED HEIGHT DESK



# CHEMISTRY 120° BACK TO BACK FIXED HEIGHT DESK



# **SINGLE DESK** – Goal Post Leg

	Width (inch)								
	48"	54"	60"	66"	72"	78"			
Starter Desk 24" Depth	CH4824 1,407	CH5424 1,425	CH6024 1,437	CH6624 1,508	CH7224 1,528	CH7824 1,546	Code TFL		
Add On Desk 24" Depth	CH4824A 963	CH5424A 983	CH6024A 995	CH6624A 1,065	CH7224A 1,086	CH7824A 1,104	Code TFL		
Starter Desk 30" Depth	CH4830 1,438	CH5430 1,457	CH6030 1,472	CH6630 1,547	CH7230 1,569	CH7830 1,590	Code TFL		
Add On Desk 30" Depth	CH4830A 980	CH5430A 1,005	CH6030A 1,020	CH6630A 1,093	CH7230A 1,116	CH7830A 1,139	Code TFL		
Single 120° Desk 24" Depth	CH120S4824 2,058	-	-	-		-	Code TFL		
Add On Single 120° Desk 24" Depth	CH120S4824A 1,644	-	-	-	-	-	Code TFL		
Single 120° Desk 30" Depth	CH120S4830 2,121	-	-	-			Code TFL		
Add On Single 120° Desk 30" Depth	CH120S4830A 1,692	-	-	-		-	Code TFL		

# Finishes & Features Available...

All prices listed in USD \$
Ships KD = Knock Down (Assembly Required)

TFL (1")	HD Highland Oak   UM Urban Maple   WH White   AT Autumn   WK Winter Oak   SO Strata Oak   CW Carini Walnut   DN Denim   LY Clay   LG Light Gray
Standard Top Features	Starter and Add on desks have scalloped cable access as standard   Executive desks have a straight edge back edge as standard
Leg Colors	Silver   White   Black

# SINGLE DESK - Goal Post Leg

	Desk Top (inch)					
	72" x 30"	78" x 30"				
Executive Desk 18" Depth Storage 74" Overall Depth	CH7230NS 5,743 SEE NOTES 1, 2, 8 3	CH7830NS 5,873 SEE NOTES 1, 2, 8 3	Code TFL			
Executive Desk 24" Depth Storage 74" Overall Depth	CH7230DS 5,873 SEE NOTES 1, 2, 8 3	CH7830DS 5,980 SEE NOTES 1, 2. & 3	Code TFL			

Note 1: All integrated cable management.

All prices listed in USD \$

Note 2: Please specify left (L) or right (R) hand version when ordering. (ie: CH723ONS-R)

Right hand shown.

Ships KD = Knock Down (Assembly Required)

Note 3: For integrated port holes, please add an extra \$250. Port holes are located at the front left, center, and right of the desk. Add "P" to the end of the item code (ie: CH7230NSP-R)

- 1. Think through the configuration of Desk you require
- 2. Select the Codes of the individual items you need to achieve your configuration
- 3. Choose Finishes where appropriate: 'top' finishes / frame color / fabric color / acrylic color
- 4. Consider supporting product, screens, cable management and accessories

# **SINGLE DESK** – Cable Management

	Width (inch)								
	39"	48"	54"	60"	66"	72"	78"		
Single Cable Tray	CHCT39 252	CHCT48 267	CHCT54 291	CHCT60 321	CHCT66 340	CHCT72 350	CHCT78 368	Cod	
	SEE NOTES 1 & 2	SEE NOTE 2	SEE NOTE 2	SEE NOTE 2	SEE NOTE 2	SEE NOTE 2	SEE NOTE 2		
Single Cable Riser		CHCRS 262 SEE NOTE 2							
Wooden Modesty w/ Cable Tray	CHMW120S48 502	CHMW48 594	CHMW54 624	CHMW60 656	CHMW66 676	CHMW72 700	CHMW78 731	Cod Price	
	SEE NOTES 1 & 3	SEE NOTE 3	SEE NOTE 3	SEE NOTE 3	SEE NOTE 3	SEE NOTE 3	SEE NOTE 3		
CPU Holder Chemistry Desk				CHCPUH 242 SEE NOTES 2 & 4				Cod Price	

Note 1: Only suitable for 120 degree desks Note 2: Available in Black, White, and Silver.

Note 3: Available in all TFL finishes

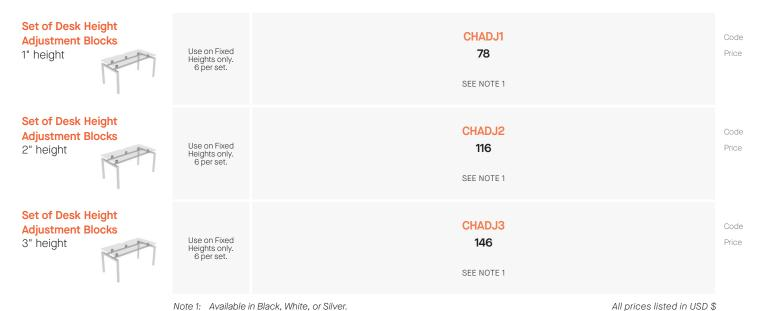
Note 4: Only suitable for 30" depth desks

All prices listed in USD \$ Ships KD = Knock Down (Assembly Required)

# Finishes & Features Available...

HD Highland Oak | UM Urban Maple | WH White | AT Autumn | WK Winter Oak | SO Strata Oak | CW Carini Walnut | DN Denim | LY Clay | LG Light Gray Starter and Add on desks have scalloped cable access as standard | Executive desks have a straight edge back edge as standard

# **SINGLE DESK** – Height Adjustable Blocks



Note 1: Available in Black, White, or Silver.

Ships KD = Knock Down (Assembly Required)

- 1. Think through the configuration of Desk you require
- 2. Select the Codes of the individual items you need to achieve your configuration
- 3. Choose Finishes where appropriate: 'top' finishes / frame color / fabric color / acrylic color
- 4. Consider supporting product, screens, cable management and accessories

# **BACK TO BACK BENCH - Goal Post Leg**

			Width	(inch)			
	48"	54"	60"	66"	72"	78"	
Starter Bench 50" Depth	CHB4850 2,018	CHB5450 2,052	CHB6050 2,076	CHB6650 2,217	CHB7250 2,257	CHB7850 2,297	Code
Add On Bench 50" Depth	CHB4850A 1,379	CHB5450A 1,415	CHB6050A 1,438	CHB6650A 1,581	CHB7250A 1,620	CHB7850A 1,658	Code TFL
Starter Bench 62" Depth	CHB4862 2,093	CHB5462 2,135	CHB6062 2,163	CHB6662 2,312	CHB7262 2,355	CHB7862 2,400	Code TFL
Add On Bench 62" Depth	CHB4862A 1,427	CHB5462A 1,469	CHB6062A 1,497	CHB6662A 1,646	CHB7262A 1,690	CHB7862A 1,733	Code TFL
120° Cluster Desk 50" Depth	CHB120W4850 5,300	-	-	-	-	-	Code TFL
Add On 120° Cluster Desk 50" Depth	CHB120W4850A 4,681	-	-	-	-	-	Code TFL
120° Cluster Desk 62" Depth	CHB120W4862 5,456	-	-	-	-	-	Code TFL
Add On 120° Cluster  Desk 62" Depth	CHB120W4862A 4,821	-	-	-	-	-	Code
						riana liatad in LICD &	

All prices listed in USD \$

Ships KD = Knock Down (Assembly Required)

# Finishes & Features Available...

TFL (1")

HD Highland Oak | UM Urban Maple | WH White | AT Autumn | WK Winter Oak | SO Strata Oak | CW Carini Walnut | DN Denim | LY Clay | LG Light Gray

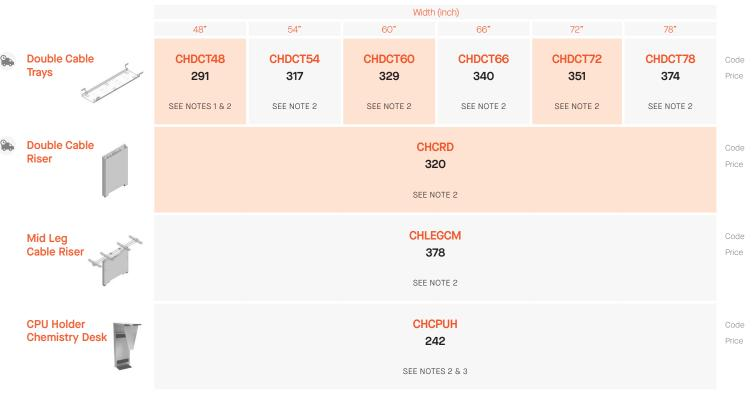
Standard Top Features

Starter and Add on desks have scalloped cable access as standard | Executive desks have a straight edge back edge as standard

Leg Colors

Silver | White | Black

# **BACK TO BACK BENCH - Cable Management**



Note 1: When ordering 120 degree back to back desks,

please specify 48" double cable tray

Note 2: Available in Black, White, and Silver. Note 3: Only suitable for 30" depth desks All prices listed in USD \$
Ships KD = Knock Down (Assembly Required)

- 1. Think through the configuration of Desk you require
- 2. Select the Codes of the individual items you need to achieve your configuration
- 3. Choose Finishes where appropriate: 'top' finishes / frame color / fabric color / acrylic color
- 4. Consider supporting product, screens, cable management and accessories

# SINGLE DESK - 'O' Leg

	Width (inch)							
	48"	54"	60"	66"	72"	78"		
Starter Desk 24" Depth	CHO4824 1,565	CHO5424 1,593	CH06024 1,606	CHO6624 1,678	CHO7224 1,696	CHO7824 1,716	Code TFL	
Add On Desk 24" Depth	CH4824A 963	CH5424A 983	CH6024A 995	CH6624A 1,065	CH7224A 1,086	CH7824A 1,104	Code TFL	
Starter Desk 30" Depth	CH04830 1,607	CH05430 1,638	CH06030 1,653	CH06630 1,726	CH07230 1,748	CHO7830 1,772	Code TFL	
Add On Desk 30" Depth	CH4830A 980	CH5430A 1,005	CH6030A 1,020	CH6630A 1,093	CH7230A 1,116	CH7830A 1,139	Code TFL	
Single 120° Desk 24" Depth	CH0120S4824 1,772	-	-	-	-	-	Code TFL	
Add On Single 120° Desk 24" Depth	CH120S4824A 1,644	-	-	-			Code TFL	
Single 120° Desk 30" Depth	CH0120S4830 2,303	-	-	-	-	-	Code TFL	
Add On Single 120° Desk 30" Depth	CH120S4830A 1,692	-	-	-			Code TFL	

# Finishes & Features Available...

Ships KD = Knock Down (Assembly Required)

All prices listed in USD \$

TFL (1")	HD Highland Oak   UM Urban Maple   WH White   AT Autumn   WK Winter Oak   SO Strata Oak   CW Carini Walnut   DN Denim   LY Clay   LG Light Gray
Standard Top Features	Starter and Add on desks have scalloped cable access as standard   Executive desks have a straight edge back edge as standard
Leg Colors	Silver   White   Black

# SINGLE DESK - 'O' Leg

Executive Desk
18" Depth Storage
74" Overall Depth

Executive Desk
24" Depth Storage
74" Overall Depth

Desk To	p (inch)	
72" x 30"	78" x 30"	
CH07230NS 5,847	CH07830NS 5,965	Code TFL
SEE NOTES 1, 2. & 3	SEE NOTES 1, 2. & 3	
CHO7230DS 5,988	CHO7830DS 6,096	Code TFL
SEE NOTES 1, 2. & 3	SEE NOTES 1, 2. & 3	

Note 1: All integrated cable management.

All prices listed in USD \$

Note 2: Please specify left (L) or right (R) hand version when ordering. (ie: CHO7230NS-R) Ships KD = Knock Down (Assembly Required) Right hand shown.

Note 3: For integrated port holes, please add an extra \$250. Port holes are located at the front left, center, and right of the desk. Add "P" to the end of the item code (ie: CHO7230NSP-R)

- 1. Think through the configuration of Desk you require
- 2. Select the Codes of the individual items you need to achieve your configuration
- ${\bf 3.} \ \ {\bf Choose \ Finishes \ where \ appropriate: 'top' \ finishes \ / \ frame \ color \ / \ fabric \ color \ / \ acrylic \ / \ acrylic \ color \ / \ acrylic \ / \ acrylic \ acrylic \ acrylic \ acrylic \ acrylic \$
- 4. Consider supporting product, screens, cable management and accessories

# **SINGLE DESK –** Cable Management

		Width (inch)							
	39"	48"	54"	60"	66"	72"	78"		
Single Cable Tray	CHCT39 252	CHCT48 267	CHCT54 291	CHCT60 321	CHCT66 340	CHCT72 350	CHCT78 368	Code Price	
	SEE NOTES 1 & 2	SEE NOTE 2	SEE NOTE 2	SEE NOTE 2	SEE NOTE 2	SEE NOTE 2	SEE NOTE 2		
Single Cable Riser		CHCRS 262 SEE NOTE 2							
Wooden Modesty w/ Cable Tray	CHMW120S48 570 SEE NOTES 1 & 3	CHMW48 594 SEE NOTE 3	CHMW54 624 SEE NOTE 3	CHMW60 656 SEE NOTE 3	CHMW66 676 SEE NOTE 3	CHMW72 700 SEE NOTE 3	CHMW78 731 SEE NOTE 3	Code Price	
CPU Holder Chemistry Desk	CHCPUH 242 SEE NOTES 2 & 4								

Note 1: Only suitable for 120 degree desks

Note 2: Available in Black, White, and Silver.

Note 3: Available in all TFL finishes Note 4: Only suitable for 30" depth desks

All prices listed in USD \$ Ships KD = Knock Down (Assembly Required)

# Finishes & Features Available...

HD Highland Oak | UM Urban Maple | WH White | AT Autumn | WK Winter Oak | SO Strata Oak | CW Carini Walnut | DN Denim | LY Clay | LG Light Gray Starter and Add on desks have scalloped cable access as standard | Executive desks have a straight edge back edge as standard

# **SINGLE DESK** – Height Adjustable Blocks

Set of Desk Height Adjustment Blocks 1" height	Use on Fixed Heights only. 6 per set.	CHADJ1 78 SEE NOTE 1	Code Price
Set of Desk Height Adjustment Blocks 2" height	Use on Fixed Heights only. 6 per set.	CHADJ2 116 SEE NOTE 1	Code Price
Set of Desk Height Adjustment Blocks 3" height	Use on Fixed Heights only. 6 per set.	CHADJ3 146 SEE NOTE 1	Code Price

Note 1: Available in Black, White, or Silver.

All prices listed in USD \$

Ships KD = Knock Down (Assembly Required)

- 1. Think through the configuration of Desk you require
- 2. Select the Codes of the individual items you need to achieve your configuration
- ${\bf 3.} \ \ {\bf Choose \ Finishes \ where \ appropriate: 'top' \ finishes \ / \ frame \ color \ / \ fabric \ color \ / \ acrylic \ / \ acrylic \ color \ / \ acrylic \ / \ acrylic \ acrylic \ acrylic \ acrylic \ acrylic \$
- 4. Consider supporting product, screens, cable management and accessories

# BACK TO BACK BENCH - 'O' Leg

	Width (inch)						
	48"	54"	60"	66"	72"	78"	
Starter Bench 50" Depth	CHOB4850 2,543	CHOB5450 2,578	CHOB6050 2,604	CHOB6650 2,745	CHOB7250 2,784	CHOB7850 2,822	Code TFL
Add On Bench 50" Depth	CHB4850A 1,379	CHB5450A 1,415	CHB6050A 1,438	CHB6650A 1,581	CHB7250A 1,620	CHB7850A 1,658	Code TFL
Starter Bench 62" Depth	CHOB4862 2,593	CHOB5462 2,635	CHOB6062 2,663	CHOB6662 2,813	CHOB7262 2,874	CHOB7862 2,901	Code
Add On Bench 62" Depth	CHB4862A 1,427	CHB5462A 1,469	CHB6062A 1,497	CHB6662A 1,646	CHB7262A 1,690	CHB7862A 1,733	Code
120° Cluster Desk 50" Depth	CHOB120W4850 6,021	-	-	-	-	-	Code TFL
Add On 120° Cluster Desk 50" Depth	CHOB120W4850A 5,280	-	-	-	-	-	Code
120° Cluster Desk 62" Depth	CHOB120W4862 6,201	-	-	-	-	-	Code
Add On 120° Cluster Desk 62" Depth	CHOB120W4862A 5,487	-	-	-	-	-	Code

# All prices listed in USD \$ Finishes & Features Available...

Ships KD = Knock Down (Assembly Required)

TFL (1")	HD Highland Oak   UM Urban Maple   WH White   AT Autumn   WK Winter Oak   SO Strata Oak   CW Carini Walnut   DN Denim   LY Clay   LG Light Gray
Standard Top Features	Starter and Add on desks have scalloped cable access as standard   Executive desks have a straight edge back edge as standard
Leg Colors	Silver   White   Black

# **BACK TO BACK BENCH -** Cable Management

			Width	(inch)				
	48"	54"	60"	66"	72"	78"		
Double Cable Trays	CHDCT48 291	CHDCT54 317	CHDCT60 327	CHDCT66 340	CHDCT72 351	CHDC78 374	Code Price	
	SEE NOTES 1 & 2	SEE NOTE 2	SEE NOTE 2	SEE NOTE 2	SEE NOTE 2	SEE NOTE 2		
Double Cable Riser		CHCRD 320 SEE NOTE 2						
Mid Leg Cable Riser	CHLEGCM 378 SEE NOTE 2						Code Price	
CPU Holder Chemistry Desk			CHC 24 SEE NOTI	12			Code Price	

Note 1: When ordering 120 degree back to back desks, please specify 48" double cable tray

Note 2: Available in Black, White, and Silver.

Note 3: Only suitable for 30" depth desks

All prices listed in USD \$ Ships KD = Knock Down (Assembly Required)

- 1. Think through the configuration of Desk you require
- 2. Select the Codes of the individual items you need to achieve your configuration
- 3. Choose Finishes where appropriate: 'top' finishes / frame color / fabric color / acrylic color
- 4. Consider supporting product, screens, cable management and accessories

# **BACK TO BACK BENCH –** Desk Extensions / Storage Boxes



# **Desk Extension** Storage Box 16" Depth x 16" Height

	Width	(inch)	
	50"	62"	
Can be used on Goal Post Legs and 'O' Legs.	CHDE50	CHDE62	Code
	583	600	TFL
Can be used on Goal Post Legs and 'O' Legs.	CHDESB50	CHDESB62	Code
	1,165	1,199	TFL



		Width	(inch)		
	30"	36"	42"	48"	
Use on Fixed Heights only.	CHRTN30 1,026	CHRTN36 1,049	CHRTN42 1,062	CHRTN48 1,078	Code TFL
Use on Fixed Heights only.	CHORTN30 1,120	CHORTN36 1,144	CHORTN42 1,162	CHORTN48 1,172	Code

All prices listed in USD \$

Ships KD = Knock Down (Assembly Required)

# Finishes & Features Available...

TFL (1")	HD Highland Oak   UM Urban Maple   WH White   AT Autumn   WK Winter Oak   SO Strata Oak   CW Carini Walnut   DN Denim   LY Clay   LG Light Gray
Standard Top Features	Starter and Add on desks have scalloped cable access as standard   Executive desks have a straight edge back edge as standard
Leg Colors	Silver   White   Black

# **BACK TO BACK BENCH –** Height Adjustable Blocks



Note 1: Available in Black, White, or Silver.

Ships KD = Knock Down (Assembly Required)

- 1. Think through the configuration of Desk you require
- 2. Select the Codes of the individual items you need to achieve your configuration
- 3. Choose Finishes where appropriate: 'top' finishes / frame color / fabric color / acrylic color
- 4. Consider supporting product, screens, cable management and accessories

STATEMENT OF LINE STATEMENT OF LINE

# **CHEMISTRY DESKTOP SCREENS**

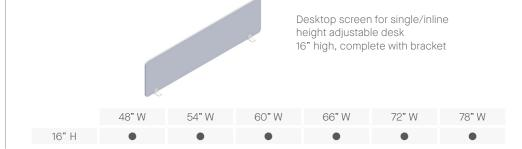
**Desk Mounted Screens** 



	48" W	54" W	60" W	66" W	72" W	78" W
16" H	•	•	•	•	•	•


# Desktop Frameless Screens for Single Desks





# Desk End Screens





Standard frame

rd frame	Single to	ol rail

	24" W	30" W	54" W	60" W	66" W	72" W	78" W
45" H	•	•	•	•	•	•	•

# Desk End Screens





				Standard frame		Single tool rail		
		24" W	30" W	54" W	60" W	66" W	72" W	78" W
5	5" H	•	•	•	•	•	•	•
62	2" H	•	•	•	•	•	•	•

# **CHEMISTRY DESKTOP SCREENS**

### Desk Divider Screens



	24" W	30" W
16" H	•	•

### Glass Screen and Rail

Glass screen Glass screen rail

Note: Only available for Back to Back benches

	48" W	54" W	60" W	66" W	72" W	78" W
16" H	•	•	•	•	•	•

# Single Desk Screen Fixing Bracket Pack

Comprising of two brackets (Desk mounted screens only)



### Back to Back Bench Screen Fixing Bracket Pack

Comprising of two brackets (Desk mounted screens only)





### 120 Degree 3 Way Linking Post

16" high

# 4 Way Linking Post With Adjustable Foot

45" high 55" high

62" high

### Accessories









Pen pot with rail holder

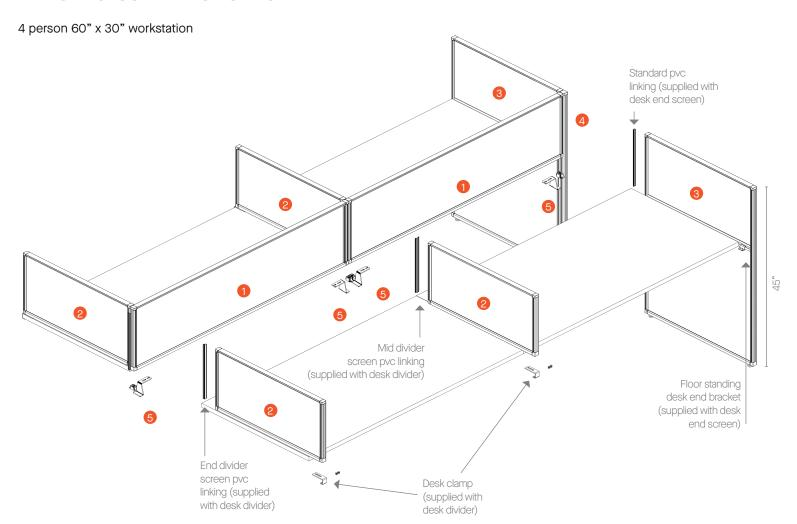
Paper tray

Pen tray


Tablet holder

PRODUCT DETAIL NOTES

# TYPICAL CLUSTER DESK SET UP



	Code	Description	QTY
0	US1660	Universal desk mounted fabric screen Supplied with pvc linking	2
2	USDD1630	Universal desk mounted fabric divider/end screen Supplied with pvc linking and desk clamp	4
3	USDE4830	Universal desk end fabric floor standing screen Supplied with pvc linking, desk end bracket, and adjustable feet	2
4	US4WPST48	4-Way Linking Post Supplied with adjustable foot	1
<b>5</b>	CHFBKT2	Chemistry screen fixing bracket pack	2



# **SCREENS** - Desktop Screens

Desk Screen with Standard Frame 16" High

Desk Screen with Single Tool Rail 16" High

### Desktop Screen Frameless Non-Pinnable 16" High Supplied with Fixing Brackets

### Desktop Screen Frameless Pinnable 16" High Supplied with Fixing Brackets

		Width	(inch)			
48" W	54" W	60" W	66" W	72" W	78" W	
US1648	US1654	US1660	US1666	US1672	US1678	C
428	447	464	506	520	541	1
626	666	693	709	742	777	<i>A</i>
499 541	524 566	554 603	574 626	591 649	616 675	(
639	674	723	761	791	824	(
SEE NOTES 1 & 2						
UST1648	UST1654	UST1660	UST1666	UST1672	UST1678	C
419	461	479	518	533	554	Т
639	680	707	723	755	791	Δ
514	539	566	586	605	630	G
554	581	615	639	662	689	G
653	687	738	775	806	839	G
SEE NOTES 1 & 2						

48" W	54" W	60" W	66" W	72" W	78" W	
CHPSF1648	CHPSF1654	CHPSF1660	CHPSF1666	CHPSF1672	CHPSF1678	Code
472 510 605	482 522 626	497 545 660	510 560 682	527 581 718	537 596 739	Grade Grade Grade
SEE NOTE 2						
CHPSF1648P 564 602 697	CHPSF1654P 609 650 752	CHPSF1660P 641 685 803	CHPSF1666P 667 717 839	CHPSF1672P 700 755 891	CHPSF1678P 726 784 928	Code Grade Grade Grade
SEE NOTE 2						

Note 1: Supplied with linking. Height from floor level to top of screen is 45".

MUST BE ORDERED WITH CHFBKT SCREEN BRACKETS.

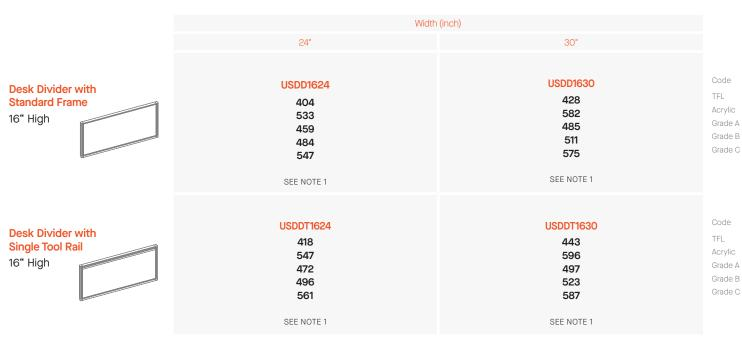
All prices listed in USD \$
Ships KD = Knock Down (Assembly Required)

Note 2: Specify black, white, or silver metalwork.

# Finishes & Features Available...

TFL (1")	HD Highland Oak   UM Urban Maple   WH White   AT Autumn   WK Winter Oak   SO Strata Oak   CW Carini Walnut   DN Denim   LY Clay   LG Light Gray
Fabrics	Grade A Camira Era   Grade B Camira Lucia, Camira Nexus   Grade C Camira Blazer, Camira Blazer Lite, Camira Aquarius, Camira Main Line Flax, Camira Synergy, Camira Synergy 66
Acrylic Colors	Clear   Opaque Crystal   Opaque White   Opaque Green   Opaque Blue
Frame Colors	Silver   White   Black

# **SCREENS** – Desk Dividers / Screen Fixing Bracket



Note 1: Supplied with linking. Height from floor level to top of screen is 45". Supplied with desk top attachment brackets.

Screen Fixing Bracket Pack
Comprising of two brackets





120° 3 Way Linking Post 16" High

These brackets can only be used on single and inline Chemistry desks. <i>Click to see detailed drawing of how to use.</i> Brackets ordered as a pair and attach to underside of desk top.	CHFBKT1 100 SEE NOTES 2 & 4	Code Price
These brackets can only be used on Chemistry back to back desks. Click to see component detailed drawing of how to use. Brackets ordered as a pair and attach to end and mid legs.	CHFBKT2 100 SEE NOTES 3 & 4	Code TFL
For use only on 120 degree desks where 3 Desktop Screens have been specified	<b>US3WPST16 92</b> SEE NOTE 4	Code TFL

Note 1: Supplied with linking. Height from floor level to top of screen is 45".

MUST BE ORDERED WITH CHFBKT SCREEN BRACKETS.

Note 2: To be used on single and in-line desks
Note 3: To be used on back to back desks.
Note 4: Specify black, white, or silver metalwork.

All prices listed in USD \$
Ships KD = Knock Down (Assembly Required)

- 1. Think through the configuration of Desk you require
- 2. Select the Codes of the individual items you need to achieve your configuration
- 3. Choose Finishes where appropriate: 'top' finishes / frame color / fabric color / acrylic color
- 4. Consider supporting product, screens, cable management and accessories

# **SCREENS** - Desk End Screens

	Width (inch)						
	24" W	30" W	54" W	60" W	66" W	72" W	78" W
Desk End Screen with Standard Frame 45" High	USDE4524 715 811 876 1,054 SEE NOTES 1 & 2	USDE4530 748 863 939 1,131 SEE NOTES 1 & 2	USDE4554 857 1,046 1,227 1,494 SEE NOTES 1 & 2	USDE4560 897 1,096 1,230 1,571 SEE NOTES 1 & 2	USDE4566 930 1,164 1,317 1,701 SEE NOTES 1 & 2	USDE4572 962 1,209 1,373 1,776 SEE NOTES 1 & 2	USDE4578 1,000 1,342 1,519 1,967 SEE NOTES 1 & 2
Desk End Screen with Single Tool Rail 45" High	USDET4524 726 824 888 1,066 SEE NOTES 1 & 2	USDET4530 760 877 952 1,144 SEE NOTES 1 & 2	USDET4554 870 1,057 1,187 1,508 SEE NOTES 1 & 2	USDET4560 911 1,108 1,243 1,585 SEE NOTES 1 & 2	USDET4566 945 1,178 1,332 1,715 SEE NOTES 1 & 2	USDET4572 977 1,224 1,386 1,791 SEE NOTES 1 & 2	USDET4578  1,014 1,356 1,533 1,981  SEE NOTES 1 & 2
4 Way Linking Post With Adjustable Foot 45" High	US4WPST45 154						

Note 1: Supplied with linking and desk end attachment bracket

All prices listed in USD \$

Note 2: This is a desk end floor standing screen and can only be used at the end of a desk.

Ships KD = Knock Down (Assembly Required)

# **SCREENS** - Desk End Screens

Partial Acrylic
Desk End Screen with
Standard Frame
45" High

Partial Acrylic
Desk End Screen
with Single
Tool Rail
45" High

reen ACRYLI

4 Way Linking Post With Adjustable Foot 45" High

			Width (inch)				
24" W	30" W	54" W	60" W	66" W	72" W	78" W	
USDEPG4524 892 939 998 1,099	941 1,005 1,057 1,186	USDEPG4554 1,069 1,183 1,269 1,482	USDEPG4560 1,113 1,243 1,341 1,581	USDEPG4566 1,181 1,319 1,424 1,678	USDEPG4572 1,248 1,395 1,503 1,774	USDEPG4578 1,315 1,470 1,585 1,868	Code TFL Grade A Grade E Grade C
SEE NOTES 1 & 2	SEE NOTES 1 & 2	SEE NOTES 1 & 2	SEE NOTES 1 & 2	SEE NOTES 1 & 2	SEE NOTES 1 & 2	SEE NOTES 1 & 2	
USDEPGT4524	USDEPGT4530	USDEPGT4554	USDEPGT4560	USDEPGT4566	USDEPGT4572	USDEPGT4578	Code
907 952 1,103 1,114	953 1,019 1,071 1,199	1,081 1,195 1,281 1,494	1,124 1,256 1,352 1,593	1,192 1,331 1,435 1,690	1,260 1,408 1,516 1,785	1,328 1,483 1,598 1,881	TFL Grade A Grade B Grade C
SEE NOTES 1 & 2	SEE NOTES 1 & 2	SEE NOTES 1 & 2	SEE NOTES 1 & 2	SEE NOTES 1 & 2	SEE NOTES 1 & 2	SEE NOTES 1 & 2	

US4WPST45 154

Price

Note 1: Supplied with linking and desk end attachment bracket

Note 2: This is a desk end floor standing screen and can only be used at the end of a desk.

All prices listed in USD \$
Ships KD = Knock Down (Assembly Required)

# Finishes & Features Available...

TFL (1")	HD Highland Oak   UM Urban Maple   WH White   AT Autumn   WK Winter Oak   SO Strata Oak   CW Carini Walnut   DN Denim   LY Clay   LG Light Gray
Fabrics	Grade A Camira Era   Grade B Camira Lucia, Camira Nexus   Grade C Camira Blazer, Camira Blazer Lite, Camira Aquarius, Camira Main Line Flax, Camira Synergy, Camira Synergy 66
Acrylic Colors	Clear   Opaque Crystal   Opaque White   Opaque Green   Opaque Blue
Frame Colors	Silver   White   Black

- 1. Think through the configuration of Desk you require
- 2. Select the Codes of the individual items you need to achieve your configuration
- ${\bf 3.} \ \ {\bf Choose \ Finishes \ where \ appropriate: 'top' \ finishes \ / \ frame \ color \ / \ fabric \ color \ / \ acrylic \ / \ acrylic \ color \ / \ acrylic \ / \ acrylic \ acrylic \ acrylic \ acrylic \ acrylic \$
- 4. Consider supporting product, screens, cable management and accessories

# **SCREENS** - Desk End Screens

	Width (inch)						
	24" W	30" W	54" W	60" W	66" W	72" W	78" W
Desk End Screen with Standard Frame 55" High	USDE5524 795 887 956 1,125 SEE NOTES 1 & 2	USDE5530 846 943 1,020 1,212 SEE NOTES 1 & 2	USDE5554 992 1,157 1,285 1,605 SEE NOTES 1 & 2	USDE5560 1,044 1,214 1,349 1,691 SEE NOTES 1 & 2	USDE5566 1,087 1,291 1,445 1,827 SEE NOTES 1 & 2	USDE5572 1,124 1,342 1,504 1,909 SEE NOTES 1 & 2	USDE5578 1,174 1,483 1,662 2,110 SEE NOTES 1 & 2
Desk End Screen with Single Tool Rail 55" High	USDET5524 810 901 970 1,140 SEE NOTES 1 & 2	USDET5530 860 957 1,034 1,226 SEE NOTES 1 & 2	USDET5554 1,004 1,171 1,298 1,619 SEE NOTES 1 & 2	USDET5560 1,055 1,226 1,361 1,704 SEE NOTES 1 & 2	USDET5566 1,099 1,303 1,457 1,840 SEE NOTES 1 & 2	USDET5572 1,139 1,357 1,519 1,923 SEE NOTES 1 & 2	USDET5578  1,188 1,497 1,676 2,124  SEE NOTES 1 & 2
4 Way Linking Post With Adjustable Foot 55" High				US4WPST55 182			

Note 1: Supplied with linking and desk end attachment bracket

All prices listed in USD \$

Note 2: This is a desk end floor standing screen and can only be used at the end of a desk.

Ships KD = Knock Down (Assembly Required)

# Finishes & Features Available...

TFL (1")	HD Highland Oak   UM Urban Maple   WH White   AT Autumn   WK Winter Oak   SO Strata Oak   CW Carini Walnut   DN Denim   LY Clay   LG Light Gray
Fabrics	Grade A Camira Era   Grade B Camira Lucia, Camira Nexus   Grade C Camira Blazer, Camira Blazer Lite, Camira Aquarius, Camira Main Line Flax, Camira Synergy, Camira Synergy 66
Acrylic Colors	Clear   Opaque Crystal   Opaque White   Opaque Green   Opaque Blue
Frame Colors	Silver   White   Black

# **SCREENS** - Desk End Screens



4 Way Linking Post With Adjustable Foot 55" High

US4WPST55 182

Note 1: Supplied with linking and desk end attachment bracket

Note 2: This is a desk end floor standing screen and can only be used at the end of a desk.

All prices listed in USD \$
Ships KD = Knock Down (Assembly Required)

# To specify your desk...

- 1. Think through the configuration of Desk you require
- 2. Select the Codes of the individual items you need to achieve your configuration
- 3. Choose Finishes where appropriate: 'top' finishes / frame color / fabric color / acrylic color
- 4. Consider supporting product, screens, cable management and accessories

Code

Price

# **SCREENS** - Desk End Screens

	Width (inch)							
	24" W	30" W	54" W	60" W	66" W	72" W	78" W	
Desk End Screen with Standard Frame 62" High	USDE6224 837 880 1,099 1,89 SEE NOTES 1 & 2	USDE6230 890 943 1,137 1,392 SEE NOTES 1 & 2	USDE6254 1,043 1,285 1,455 1,881 SEE NOTES 1 & 2	USDE6260 1,095 1,348 1,529 1,984 SEE NOTES 1 & 2	USDE6266 1,141 1,437 1,640 2,154 SEE NOTES 1 & 2	USDE6272 1,182 1,502 1,716 2,257 SEE NOTES 1 & 2	USDE6278 1,233 1,654 1,892 2,488 SEE NOTES 1 & 2	Co TF Gra Gra
Desk End Screen with Single Tool Rail 62" High	USDET6224 849 893 1,074 1,303 SEE NOTES 1 & 2	USDET6230 904 957 1,151 1,406 SEE NOTES 1 & 2	USDET6254 1,054 1,297 1,468 1,893 SEE NOTES 1 & 2	USDET6260 1,108 1,361 1,542 1,997 SEE NOTES 1 & 2	USDET6266 1,155 1,451 1,654 2,166 SEE NOTES 1 & 2	USDET6272 1,193 1,514 1,729 2,268 SEE NOTES 1 & 2	USDET6278 1,247 1,669 1,906 2,503 SEE NOTES 1 & 2	Co TF Gra Gra
4 Way Linking Post With Adjustable Foot 62" High				US4WPST62 194				Co Pri

Note 1: Supplied with linking and desk end attachment bracket

All prices listed in USD \$

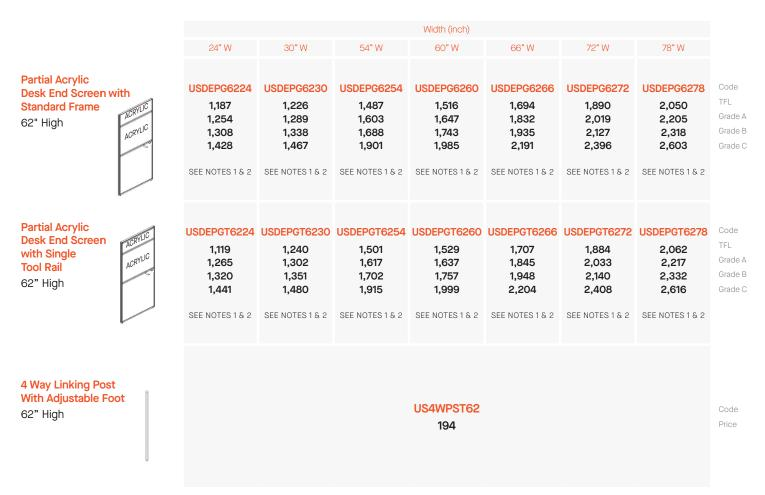
Note 2: This is a desk end floor standing screen and can only be used at the end of a desk.

Ships KD = Knock Down (Assembly Required)

Finishes & Features Available...

TFL (1")	HD Highland Oak   UM Urban Maple   WH White   AT Autumn   WK Winter Oak   SO Strata Oak   CW Carini Walnut   DN Denim   LY Clay   LG Light Gray
Fabrics	Grade A Camira Era   Grade B Camira Lucia, Camira Nexus   Grade C Camira Blazer, Camira Blazer Lite, Camira Aquarius, Camira Main Line Flax, Camira Synergy, Camira Synergy 66
Acrylic Colors	Clear   Opaque Crystal   Opaque White   Opaque Green   Opaque Blue
Frame Colors	Silver   White   Black

# **SCREENS** - Desk End Screens



Note 1: Supplied with linking and desk end attachment bracket

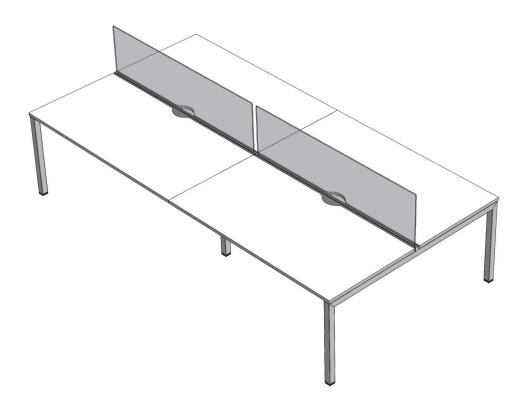
All prices listed in USD \$

Note 2: This is a desk end floor standing screen and can only be used at the end of a desk.

Ships KD = Knock Down (Assembly Required)

- 1. Think through the configuration of Desk you require
- 2. Select the Codes of the individual items you need to achieve your configuration
- 3. Choose Finishes where appropriate: 'top' finishes / frame color / fabric color / acrylic color
- 4. Consider supporting product, screens, cable management and accessories

# **SCREENS** - Glass Screens



Glass Screen 16" High
Glass Screen Rails
End to End
Glass Screen Rails
End to Mid
Glass Screen Rails
Mid to Mid

		Width (inch)					
	48" W	54" W	60" W	66" W	72" W	78" W	
	CHGS1648	CHGS1654	CHGS1660	CHGS1666	CHGS1672	CHGS1678	Code
	277	307	336	365	391	420	Price
?	CHGSR48	CHGSR54	CHGSR60	CHGSR66	CHGSR72	CHGSR78	Code
	423	446	467	489	510	530	Price
2	CHGSRE48 423	CHGSRE54 446	CHGSRE60 467	<b>CHGSRE66</b> 489	CHGSRE72 510	CHGSRE78 530	Code Price
\$	CHGSRM48	CHGSRM54	CHGSRM60	CHGSRM66	CHGSRM72	CHGSRM78	Code
	423	446	467	489	510	530	Price

All prices listed in USD \$

Finishes & Features Available...

Ships KD = Knock Down (Assembly Required)

Glass Colors Clear | Gray Smoked

Silver | White | Black

Rail Colors

# **SCREENS** - Divider Screens



Note 1: Please specify if brackets are Silver, White, or Black.

Ships KD = Knock Down (Assembly Required)

All prices listed in USD \$

- 1. Think through the configuration of Desk you require
- 2. Select the Codes of the individual items you need to achieve your configuration
- 3. Choose Finishes where appropriate: 'top' finishes / frame color / fabric color / acrylic color
- 4. Consider supporting product, screens, cable management and accessories

INTRODUCTION PRODUCT PRICING

# CHEMISTRY ACCESSORIES

Clear and organized spaces are known for enhancing efficiency in the office, Senator's range of desk accessories provide a place for everything to maximize productivity at the workstation. Seamlessly integrating with the Chemistry range, the variety of accessories available from pen pots and whiteboards to tablet holders are designed to support the diverse needs of different working styles, by allowing users to personalize their own workspaces.

# **CHEMISTRY ACCESSORIES**



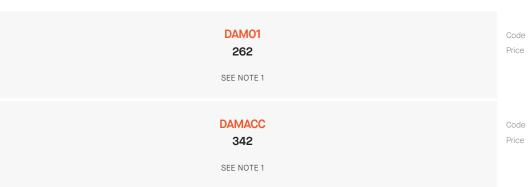
Note 1: Only available in White.

All prices listed in USD \$

# **DESK ACCESSORIES**







Note 1: Only available in Black.

All prices listed in USD \$

# **DESK ACCESSORIES**



White Board Desk Divider Clip	DAWBDC 30 SEE NOTE 1	Code Price
Magnetic White Board 8.25in x 11.75in	<b>DAWBA4 164</b> SEE NOTE 1	Code Price
Magnetic White Board 11.75in x 16.5in	DAWBA3 206 SEE NOTE 1	Code Price
Single Binder Holder with Pen Pot	DABHPP 98 SEE NOTE 1	Code Price
Binder Holder	<b>DABH 138</b> SEE NOTE 1	Code Price

Note 1: Only available in White.

All prices listed in USD \$

# **CHEMISTRY DESK ACCESSORIES**

### **M2 Desk Mounted** M2CLF17DC M2CLF17CP Adjustable Monitor Arm Code Please specify DC if 638 638 Price desk clamped or CP for cableport fixed. SEE NOTE 1 SEE NOTE 1 Suitable for 1" tops. Above Desk Power (3-Prong Plug) Above table **ADPSC** Code 10 to 8 White or Black 423 Price Two power outlets • 2 powered USB SEE NOTE 2 • 10 ft power cord with 3-prong plug **Above Desk Power** (Hardwire) 1010 # **ADPSS** Code Above table 434 White or Black Price Two power outlets • 2 powered USB • 10 ft hardwire infeed

Note 1: All monitor arms are compatible with most flat screen monitors.

Please ensure monitors have VESA mounting.

Consult with the Sales Office for more details.

Note 2: Available in White or Black. Please specify when ordering.

84 System Hardwire Infeeds. 8 wire 4 Circuit

> For Single, Inline, and Bench desk power block options

**CHEMISTRY POWER** 



# Single Desk Electrical Kit

- 1x power block
- 4 x receptacles 1 x jumper cable





All prices listed in USD \$

- 1x power block
- 4 x receptacles







Code 279

Note 1: If ordering 120 degree single desks, you must specify a 48" single desk electrical kit.

Note 2: If ordering 120 degree back to back bench desks, you must specify bench desk electrical kit.

All prices listed in USD \$

# Bench Desk Electrical Kit

- 1x power block 8 x receptacles
- 1 x jumper cable ååååå



1x power block 8 x receptacles

**FINISHES** 

# CHEMISTRY FINISHES - Standard Top Finishes - TFL



Carini Walnut



Autumn



Strata Oak



Urban Maple



Highland Oak



Winter Oak



White



Light Gray



Denim



Clav



FINISHES

# **CHEMISTRY FINISHES**

# CONTRASTING EDGE BAND



Ply Effect Edging



Silver Ply Effect Edging

All TFL (Edge 69) tops come with a matching edge band as standard. Contrasting edge band can be specified.

Please contact customer service if you require a contrasting edge band.




# FRAME / LEG FINISHES



Black





Silver

Opaque White

# STANDARD PANEL FINISHES - Acrylic



Clear



Opaque Crystal

White



Opaque Blue

# **GLASS SCREEN FINISHES**

Opaque Green



Clear Gray Smoked





