# **SENATOR**

# **PAILO**

# **PAILO**

With every Senator design comes a great deal of thought. The design process starts way before pencil reaches paper, beginning with looking at you. We look at how you sit, reach, move and work to create a design which not only looks beautiful, but is a pleasure to use too.

Behind every Senator product is a fusion of intelligent thinking and innovative engineering to create products which support people whether they're focusing, collaborating, presenting or organizing.

### **PAILO**

### STANDARD FEATURES (\*Selected models only)

- Solid Ash sculpted legs
- Tooled Aluminum components
- · Hidden frame attachments
- · Leveling feet
- · Scalloped cable access
- 1" TFL table tops (Edge 69), or 1" Laminate on ply tops (Edge 33)

### **SPECIFIABLE FEATURES**

In-line or back to back frames

### **COMPLEMENTARY OPTIONS**

- Desk gantry for hanging screens
- · Adjustable drape screens
- Hanging screens
- · Bench desk cloud screens
- Single desk cloud screens (integrated modesty panel)
- Suspended lighting
- In-desk power modules for project tables
- · Cable trays in accent colors
- · Wire under-desk storage caddy

### ACCESSORIES

- Monitor arms
- Electrical accessories

### PERFORMANCE STANDARDS

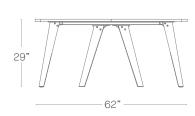
Designed to conform to and where applicable is tested to the following standards:

• BIFMA X5.5 x2014

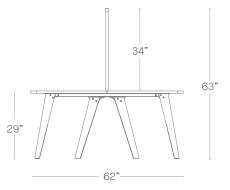
# **DIMENSIONS**







Back to back bench



Back to back bench with gantry



Single executive desk Widths. 48" - 78" Depth. 30"



2 Person cluster Widths. 48" - 78" Depth. 62"



Stand alone desk Widths. 48" - 78" Depth. 30"



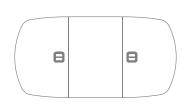
4 Person cluster



2 Person in-line desk



Project table Widths. 96" - 192" Depth. 62"

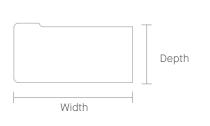


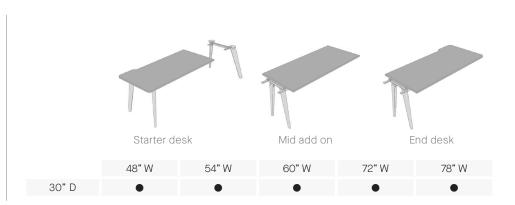
Boat shaped project table Widths. 96" - 192" Depth. 72" STATEMENT OF LINE STATEMENT OF LINE

AvailableNot available

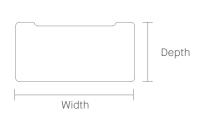
# **PAILO SINGLE DESKS**

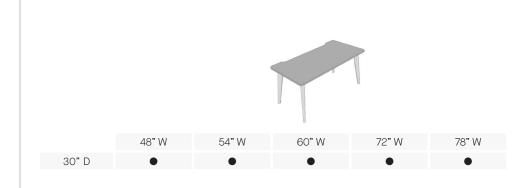




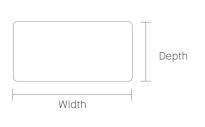


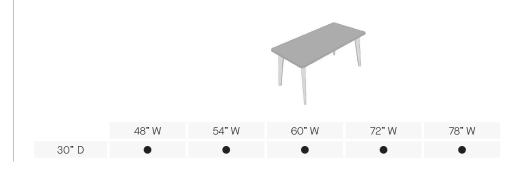
### Single Stand Alone Desk





## Executive Single Desk





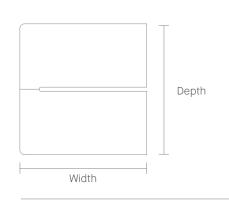
### Single Desk Screens / Cable Trays

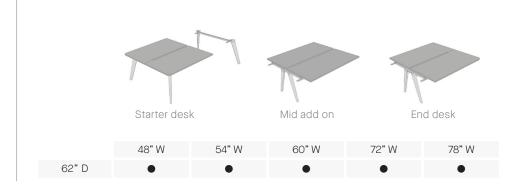


# PAILO BACK TO BACK DESKS

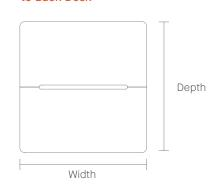
AvailableNot available

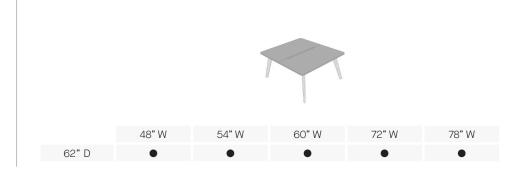












### Back to Back Desk Screens / Cable Trays



### Wire Management



Vertical cable riser

STATEMENT OF LINE STATEMENT OF LINE

# PAILO SCREENS AND ACCESSORIES



### Gantry



### Screens







Hanging screen

48" W	54" W	60" W	72" W	78" W
•	•	•	•	•

### Accessories

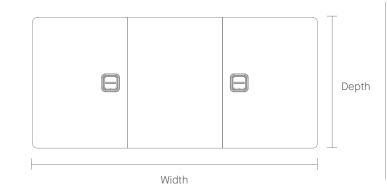


Wire caddy

# PAILO PROJECT TABLES

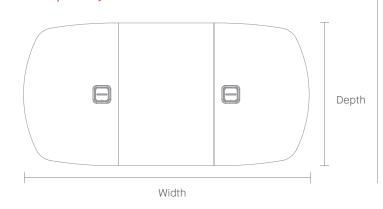
AvailableNot available

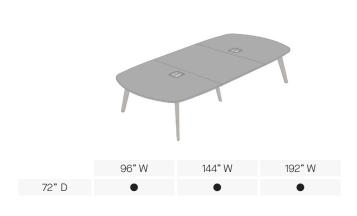
### Project Table





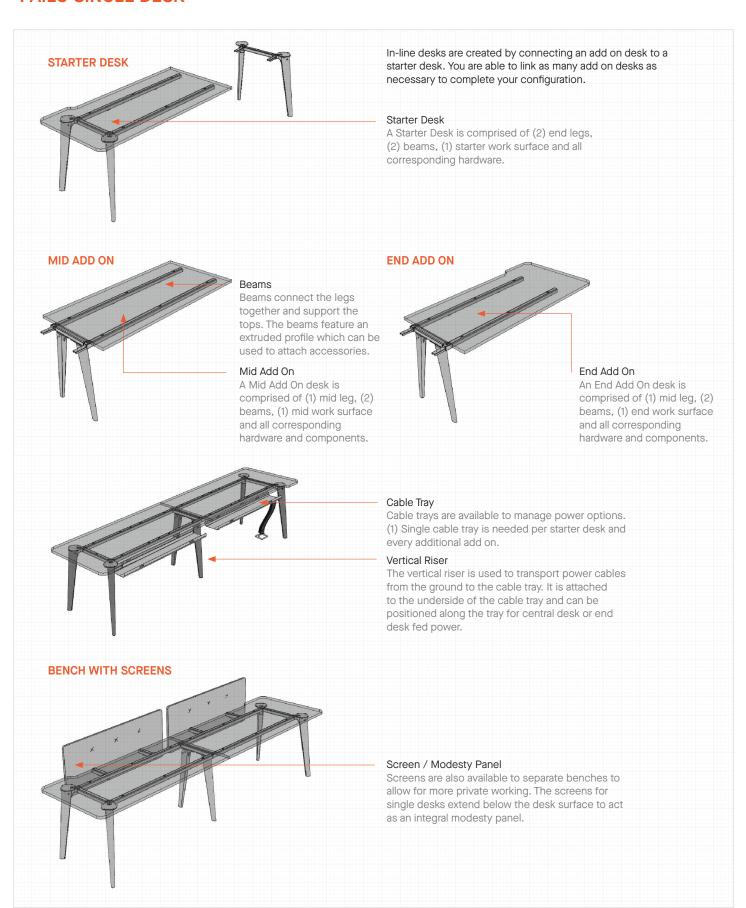
### **Boat Shaped Project Table**





PRODUCT DETAIL PRODUCT DETAIL


### PAILO SINGLE DESK



### **WORK SURFACES**

On single benches, one top is supplied per starter desk.





Laminate on Ply (Edge 33)



Pailo tops are available in 30" depth and lengths of 48", 54", 60", 72' and 78". Surfaces can be specified in TFL (Edge 69) or Laminate faced plywood.

### **FRAMEWORK**



### End Legs

Single end legs are for 30" deep tops. Each end leg has spigots protruding from the frame to allow the beam to be attachedinto place.

Adjustable feet are standard.



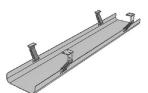
### Mid Legs

Mid legs are used to connect starter desks and add-on desks. They have double sided spigots to attach beams to both sides and come with adjustable feet as standard.



### Beams

Extruded Aluminum beams are used to connect the legs together. They bolt at each end to the spigots and also through to the top with a channel to hide the attachments. Beams come in widths of 48", 54", 60", 72' and 78".



### Cable Trays

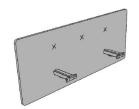
Cable trays hang from the beams using leather straps. These allow for power blocks to be housed along with any wires or loose cables.

### **SCREENS AND ACCESSORIES**



### Vertical Riser

An optional fabric vertical cable riser with zip opening is available to allow power cables to be taken neatly from the floor to the cable tray or directly to the work surface. The riser attaches to the cable tray and has a weighted wire base. Available in black fabric.



### Cloud Screen with Modesty Panel

The cloud screen mounts directly to the desks understructure. The screens for single desks extend below the desk surface to act as an integral modesty panel. Cloud screens measure 40.5" from the floor to the top of the screen.



### Above Desk Power

An optional above desk power module can be added for convenient power access. 2 power outlets, and 2 charging USB ports are included. Above desk power is available with a 10 foot 3 prong plug, or 10 foot hardwire infeed.

PRODUCT DETAIL PRODUCT DETAIL

### PAILO BACK TO BACK BENCH



### **WORK SURFACES**

On back to back benches two tops are supplied. Back to back configurations will result in 62" overall depths due to central gap for cable access.





Laminate on Ply (Edge 33)



Pailo tops are available in 62" depth and lengths of 48", 54", 60", 72' and 78". Surfaces can be specified in TFL (Edge 69) or Laminate faced plywood.

### **FRAMEWORK**



### End Legs

Bench end legs are 62" wide. Each end leg has spigots protruding from the frame to allow the beam to be attached into place. Adjustable feet are fitted as standard.



### Mid Legs

Mid legs are used to connect starter desks and add-on desks. They have double sided spigots to attach beams to both sides and come with adjustable feet as standard.



### Beams

Extruded aluminum beams are used to connect the legs together. They bolt at each end of the spigots and also through the top with a channel to hide the fixings Beams are available to suit the table widths of 48", 54", 60", 72' and 78".



### Cable Trays

Cable trays hang from the beams from leather straps. These allow for power blocks to be housed along with any wires or loose cables.

### **SCREENS AND ACCESSORIES**



### Gantry

The gantry mounts directly to the desks understructure and can be used to hang accessories such as screens and lighting. Constructed of metal uprights and a wooden top rail.



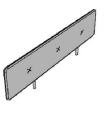
### Adjustable drape screen

The adjustable drape screen is for use with the gantry. The fabric screen is suspended and can be raised or lowered by the user depending on the amount of privacy desired.



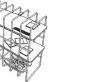
### Hanging screen

The hanging screen is for use with the gantry. The fabric screen is suspended via 2 bridle leather straps.



### Cloud screen

The cloud screen mounts directly to the desk frame. Screens feature an 'X' detail in the screen upholstery. Cloud screens measure 41" from the floor to the top of the screen.



### Wire caddy

The wire caddy is suspended from the desk beams and includes 2 adjustable shelves to allow personal belongings to be kept off the floor and close to hand. When the shelves are removed, the Wire Caddy can be used as a CPU holder. Available in 6 accessory colors.



### Vertical Riser

An optional fabric vertical cable riser with zip opening is available to allow power cables to be taken neatly from the floor to the cable tray or directly to the work surface. The riser attaches to the cable tray and has a weighted wire base. Available in black fabric.



An optional above desk power module can be



added for convenient power access. 2 power outlets, and 2 charging USB ports are included. Above desk power is available with a 10 foot 3 prong plug, or 10 foot hardwire infeed.

PRODUCT DETAIL PRODUCT DETAIL

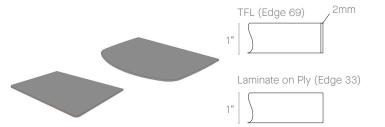
### **PAILO PROJECT TABLES**



### **WORK SURFACES**

Project table tops are made with uniformly sized top panels so there is no central joint between the tops.

The grain direction runs with the depth of the surface.



Project tables are available in 62" or 72" depth and lengths of 96", 144", and 192". Surfaces can be specified in TFL (Edge 69) or Laminate faced plywood.

### **FRAMEWORK**



### End Legs

Project table end legs are 62" wide. Each end leg has spigots protruding from the frame to allow the beam to be attached into place. Adjustable feet are fitted as standard.



### Mid Legs

Mid legs are used to connect starter desks and add-on desks. They have double sided spigots to attach beams to both sides and come with adjustable feet as standard.



### Beams

Extruded Aluminum beams are used to connect the legs together. They bolt at each end to the spigots and also through to the top with a channel to hide the attachments. Beams are available to suit the table widths of 96", 144" and 192".

### POWER AND ACCESSORIES



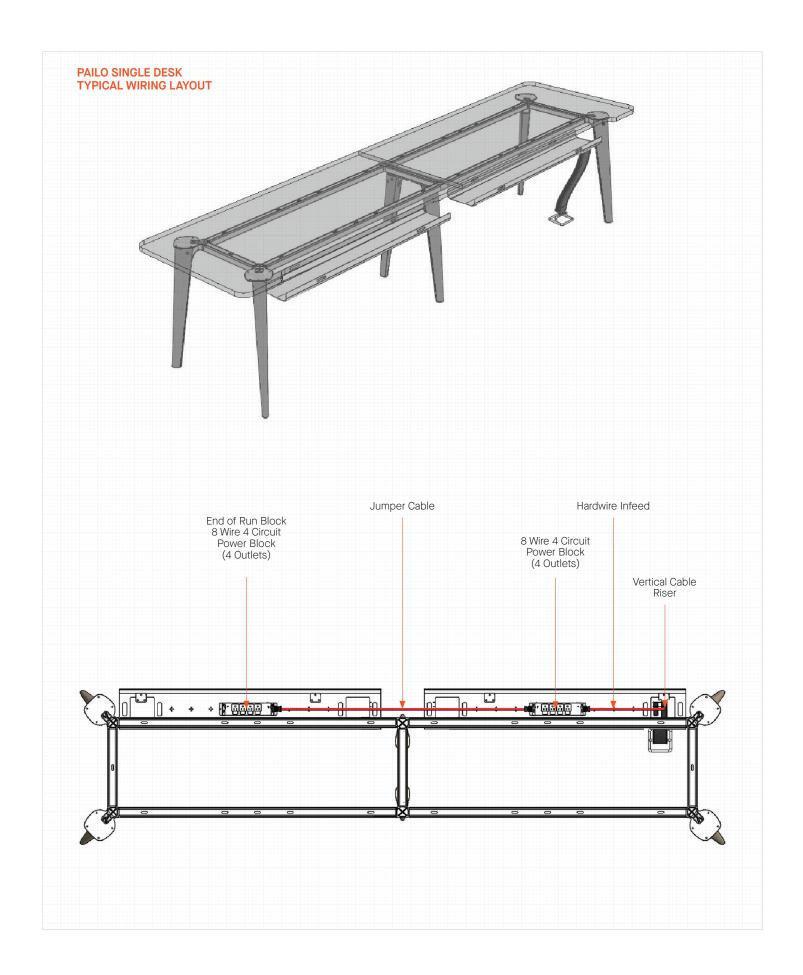
### Code A & B

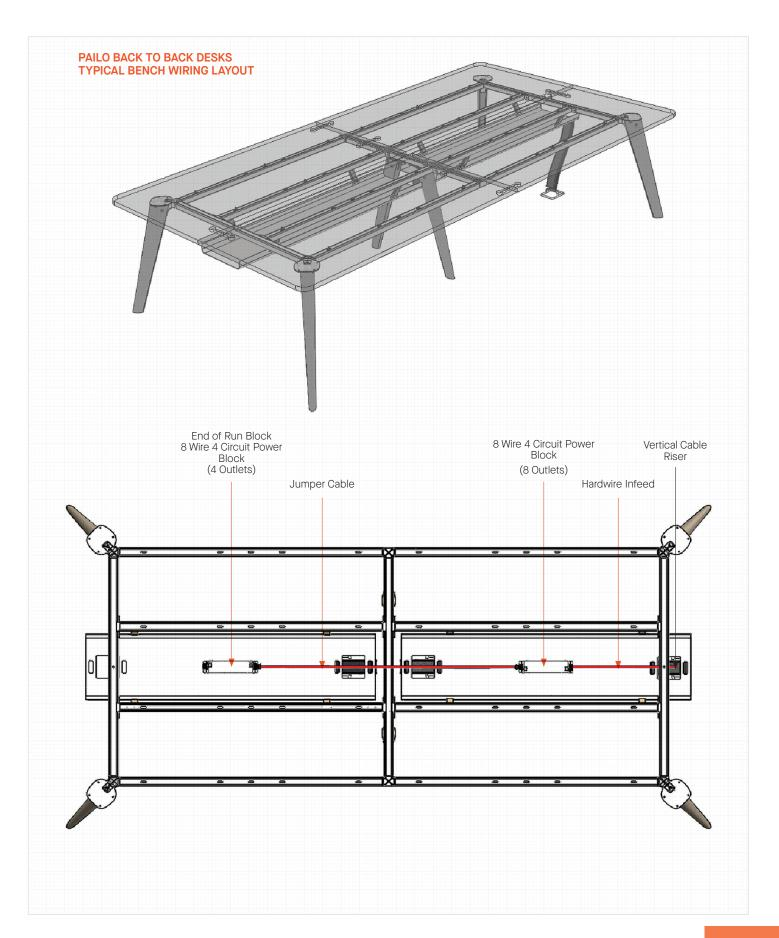
In table power options are available on Pailo project tables. Power option A (4 Power, 4 USB charging) and Power option B (4 Power, 4 USB Charging, and HDMI) are available.



In conjunction with the power units a range of accessories are available. The tray is included with each power unit option, a pen pot and an accessory box can be added if required.

WIRING DIAGRAM
WIRING DIAGRAM





PRODUCT PRICING PRODUCT PRICING


# PAILO SINGLE DESK

			Width (inch)			
	48" W	54" W	60" W	72" W	78" W	
Executive Single 30" Depth	PLE4830 3,327 3,932	PLE5430 3,391 4,082	PLE6030 3,447 4,277	PLE7230 3,508 4,461	PLE7830 3,816 4,565	Code TFL (Edge 69) Laminate/Ply (Edge 33)
Single Stand Alone 30" Depth	PL4830S 3,327 3,932	PL5430S 3,391 4,082	PL6030S 3,447 4,277	PL7230S 3,508 4,461	PL7830S 3,816 4,565	Code TFL (Edge 69) Laminate/Ply (Edge 33)
Single Starter 30" Depth	PL4830 3,327 3,932	PL5430 3,391 4,082	PL6030 3,447 4,277	PL7230 3,508 4,461	PL7830 3,815 4,565	Code TFL (Edge 69) Laminate/Ply (Edge 33)
Single Add On Mid 30" Depth	PL4830MA 1,978 2,583	PL5430MA 2,024 2,712	PL6030MA 2,059 2,880	PL7230MA 2,102 3,055	PL7830MA 2,143 3,142	Code TFL (Edge 69) Laminate/Ply (Edge 33)
Single Add On End 30" Depth	PL4830EA 1,978 2,583	PL5430EA 2,024 2,712	PL6030EA 2,059 2,880	PL7230EA 2,102 3,055	PL7830EA 2,143 3,142	Code TFL (Edge 69) Laminate/Ply (Edge 33)

All prices listed in USD \$

Ships Semi-KD = Knock Down (Needs some assembly)

# PAILO SINGLE DESK - Cable Management



		Width (inch)			
48" W	54" W	60" W	72" W	78" W	
PLCT48 360	PLCT54 380	PLCT60 401	PLCT72 421	PLCT78 442	Code Price
		PLVCM 262 SEE NOTE 1			Code
PLMS48 879 SEE NOTE 2	PLMS54 907 SEE NOTE 2	PLMS60 922 SEE NOTE 2	PLMS72 942 SEE NOTE 2	PLMS78 962 SEE NOTE 2	Code

Note 1: Only for use with cable trays. Available in Black fabric. Note 2: Upholstered in Camira Blazer or Camira Synergy. All prices listed in USD \$

Ships Semi-KD = Knock Down (Needs some assembly)

# Finishes & Features Available...

TFL (Edge 69)	HD Highland Oak   UM Urban Maple   WH White   AT Autumn   WK Winter Oak   SO Strata Oak   CW Carini Walnut   DN Denim   LY Clay   LG Light Grey
Laminates	Global Laminates
Frame Colors	Black   White   Pistachio   Totally Orange   Peacock Blue
Leg Colors	Matte Clear Finish   Black Stain
Accessory Colors	Black   White   Pistachio   Totally Orange   Peacock Blue
Screen Fabrics	Camira Blazer   Camira Synergy

- 1. Think through the configuration of Desk you require
- 2. Select the Codes of the individual items you need to achieve your configuration
- 3. Choose Finishes where appropriate: 'top' finishes / frame color / fabric color / acrylic color
- 4. Consider supporting product, screens, cable management and accessories

PRODUCT PRICING PRODUCT PRICING

# PAILO BACK TO BACK BENCH

			var til (r. 12)			
			Width (inch)			
	48" W	54" W	60" W	72" W	78" W	
Back to Back	PLB4862	PLB5462	PLB6062	PLB7262	PLB7862	Code
Stand Alone	4,220	4,405	4,427	4,571	4,719	TFL (Edge 69)
62" Depth	5,465	5,836	6,112	6,438	6,756	Laminate/Ply (Edge 33)
Back to Back	PLB4862S	PLB5462S	PLB6062S	PLB7262S	PLB7862S	Code
Starter	4,220	4,405	4,427	4,571	4,719	TFL (Edge 69)
62" Depth	5,465	5,836	6,112	6,438	6,756	Laminate/Ply (Edge 33)
Back to Back	PLB4862MA	PLB5462MA	PLB6062MA	PLB7262MA	PLB7862MA	Code
Add On Mid	2,958	3,042	3,125	3,211	3,293	TFL (Edge 69)
62" Depth	4,203	4,473	4,810	5,034	5,845	Laminate/Ply (Edge 33)
Back to Back	PLB4862EA	PLB5462EA	PLB6062EA	PLB7262EA	PLB7862EA	Code
Add On End	2,958	3,042	3,125	3,211	3,293	TFL (Edge 69)
62" Depth	4,203	4,473	4,810	5,034	5,845	Laminate/Ply (Edge 33)

All prices listed in USD \$

Ships Semi-KD = Knock Down (Needs some assembly)

# PAILO BACK TO BACK BENCH - Cable Management



Vertical Cable Riser



### Wire Caddy

Includes 2 shelves 10" W x 22" H x 22" D

**Cloud Screen** 



		Width (inch)			
48" W	54" W	60" W	72" W	78" W	
PLDCT48 433 SEE NOTE 1	PLDCT54 460 SEE NOTE 1	PLDCT60 497 SEE NOTE 1	PLDCT72 527 SEE NOTE 1	PLDCT78 544 SEE NOTE 1	Co Pri
		PLVCM 262 SEE NOTE 2			Co Pri
		PLWC 442 SEE NOTE 1			Cc Pri
PLCS48 769	PLCS54 803	PLCS60 840	PLCS72 876	PLCS78 917	Cc Pri
SEE NOTES 1 & 3					

Note 1: Metal may be finished in Black, White, Pistachio, Totally Orange, Peacock Blue.

Note 2: Only for use with cable trays.

Ships Semi-KD = Knock Down (Needs some assembly)

All prices listed in USD \$

Note 3: Upholstered in Camira Blazer or Camira Synergy.

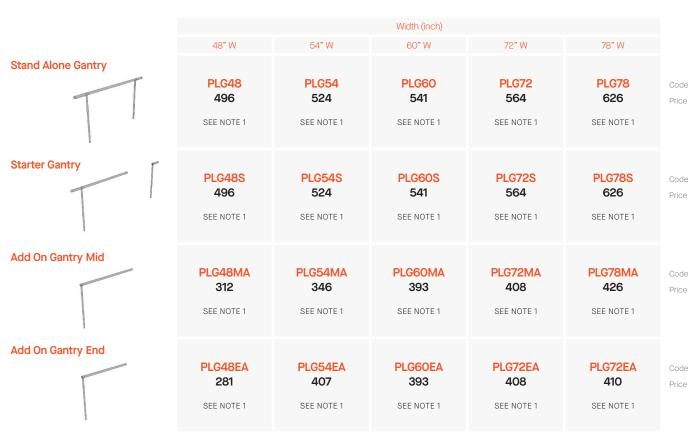
# Finishes & Features Available...

TFL (Edge 69)	HD Highland Oak   UM Urban Maple   WH White   AT Autumn   WK Winter Oak   SO Strata Oak   CW Carini Walnut   DN Denim   LY Clay   LG Light Grey
Laminates	Global Laminates
Frame Colors	Black   White   Pistachio   Totally Orange   Peacock Blue
Leg Colors	Matte Clear Finish   Black Stain
Accessory Colors	Black   White   Pistachio   Totally Orange   Peacock Blue
Screen Fabrics	Camira Blazer   Camira Synergy

- 1. Think through the configuration of Desk you require
- 2. Select the Codes of the individual items you need to achieve your configuration
- 3. Choose Finishes where appropriate: 'top' finishes / frame color / fabric color / acrylic color
- 4. Consider supporting product, screens, cable management and accessories

PRODUCT PRICING PRODUCT PRICING

# PAILO SCREENS AND LIGHTING



Note 1: Metal may be finished in Black, White, Pistachio, Totally Orange, Peacock Blue. Wood may be finished in Matte Clear or Black Stain. Finishes must be specified when ordering.

All prices listed in USD \$

Ships Semi-KD = Knock Down (Needs some assembly)

## Finishes & Features Available...

TFL (Edge 69)	HD Highland Oak   UM Urban Maple   WH White   AT Autumn   WK Winter Oak   SO Strata Oak   CW Carini Walnut   DN Denim   LY Clay   LG Light Grey
Laminates	Global Laminates
Frame Colors	Black   White   Pistachio   Totally Orange   Peacock Blue
Leg Colors	Matte Clear Finish   Black Stain
Accessory Colors	Black   White   Pistachio   Totally Orange   Peacock Blue
Screen Fabrics	Camira Blazer   Camira Synergy

## PAILO SCREENS AND LIGHTING

### Adjustable Drape Screen



**Hanging Screen** 

		Width (inch)			
48" W	54" W	60" W	72" W	78" W	
PLAS48 529 SEE NOTES 1 & 2	PLAS54 549 SEE NOTES 1 & 2	PLAS60 570 SEE NOTES 1 & 2	PLAS72 592 SEE NOTES 1 & 2	PLAS78 606 SEE NOTES 1 & 2	Code
PLHS48 550 SEE NOTE 1	PLHS54 569 SEE NOTE 1	PLHS60 596 SEE NOTE 1	PLHS72 613 SEE NOTE 1	PLHS78 630 SEE NOTE 1	Code Price

Note 1: Upholstered in Camira Blazer or Camira Synergy.

Note 2: Metal may be finished in Black, White, Pistachio, Totally Orange, Peacock Blue

All prices listed in USD \$

Ships Semi-KD = Knock Down (Needs some assembly)

- 1. Think through the configuration of Desk you require
- 2. Select the Codes of the individual items you need to achieve your configuration
- 3. Choose Finishes where appropriate: 'top' finishes / frame color / fabric color / acrylic color
- 4. Consider supporting product, screens, cable management and accessories

# **PAILO PROJECT TABLES**



### **Boat Shaped Project Table No Cut Out** 72" Depth

**Project Table with** cut out for Power Option A or B 62" Depth

**Boat Shaped Project** Table with cut out for Power Option A or B 72" Depth

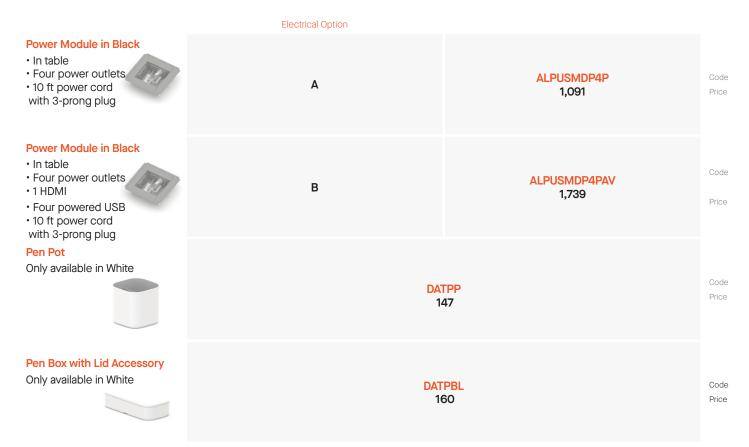
	Width (inch)		
96" W	144" W	192" W	
PLMT9662 6,583 9,146	PLMT14462 7,504 11,375	PLMT19262 10,238 15,364	Code TFL (Edge 69) Laminate/Ply (Edge 33)
PLBMT9672 6,614 9,376	PLBMT14472 7,555 11,699	PLBMT19272 10,305 15,830	Code TFL (Edge 69) Laminate/Ply (Edge 33)
PLMT9662-AB 6,583 9,146 SEE NOTE 1	PLMT14462-AB 7,504 11,375 SEE NOTE 1	PLMT19262-AB 10,238 15,364 SEE NOTE 2	Code TFL (Edge 69) Laminate/Ply (Edge 33)
PLBMT9672-AB 6,614 9,376 SEE NOTE 1	PLBMT14472-AB 7,555 11,699 SEE NOTE 1	PLBMT19272-AB 10,305 15,830 SEE NOTE 2	Code TFL (Edge 69) Laminate/Ply (Edge 33)

Note 1: If electrical options are specified for these tops, 2 power units are required. Power modules to be ordered seperately, Click to see details

Note 2: If electrical options are specified for these tops, 4 power units are required. Power modules to be ordered seperately, Click to see details

All prices listed in USD \$ Ships Semi-KD = Knock Down (Needs some assembly)

PAILO PROJECT TABLE POWER OPTIONS



All prices listed in USD \$

Ships Semi-KD = Knock Down (Needs some assembly)

### Finishes & Features Available...

TFL (Edge 69)	HD Highland Oak   UM Urban Maple   WH White   AT Autumn   WK Winter Oak   SO Strata Oak   CW Carini Walnut   DN Denim   LY Clay   LG Light Grey
Laminates	Global Laminates
Frame Colors	Black   White   Pistachio   Totally Orange   Peacock Blue
Leg Colors	Matte Clear Finish   Black Stain
Accessory Colors	Black   White   Pistachio   Totally Orange   Peacock Blue
Screen Fabrics	Camira Blazer   Camira Synergy

- 1. Think through the configuration of Desk you require
- 2. Select the Codes of the individual items you need to achieve your configuration
- 3. Choose Finishes where appropriate: 'top' finishes / frame color / fabric color / acrylic color
- 4. Consider supporting product, screens, cable management and accessories

PRODUCT PRICING PRODUCT PRICING

Price

Code

Price

Code

Price

Ships Semi-KD = Knock Down (Needs some assembly)

### **PAILO ACCESSORIES**

### **M2 Desk Mounted** Adjustable Monitor Arm M2CLF17DC M2CLF17CP Please specify DC if 638 638 desk clamped or CP for cable port fixed. SEE NOTE 1 SEE NOTE 1 Above Desk Power (3-Prong Plug) Above table **ADPSC** White or Black 10 to 5 423 Two power outlets • 2 powered USB SEE NOTE 2 • 10 ft power cord with 3-prong plug **Above Desk Power** (Hardwire) +0 +0 = Above table **ADPSS** White or Black 484 Two power outlets • 2 powered USB • 10 ft hardwire infeed Note 1: All monitor arms are compatible with most flat screen monitors. All prices listed in USD \$

Please ensure monitors have VESA mounting.

Consult with the Sales Office for more details. Note 2: Available in White or Black. Please specify when ordering.

### **PAILO POWER**

8 wire 4 Circuit

1x power block

4 x receptacles

1 x jumper cable

aaaa

Single Desk End of Run Block

1x power block

4 x receptacles

1x power block

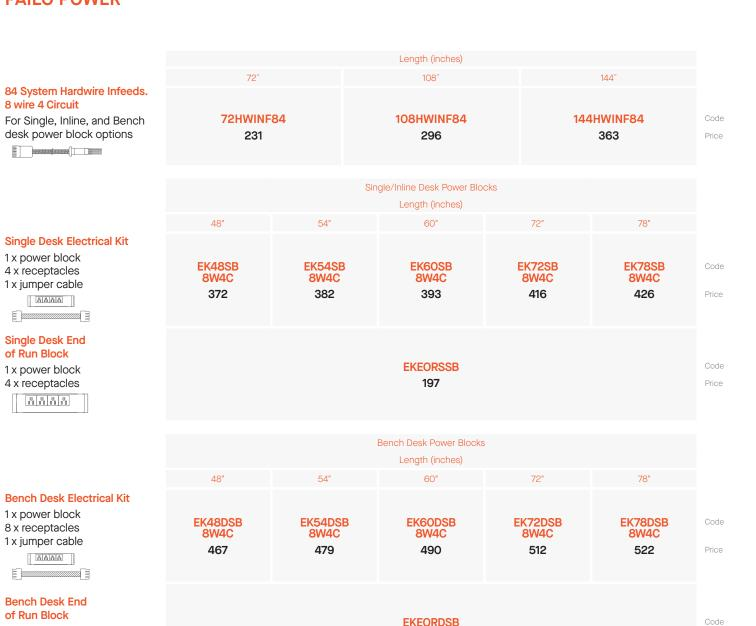
8 x receptacles 1 x jumper cable

តែតែតែត 

**Bench Desk End** of Run Block

1x power block

8 x receptacles 



279

All prices listed in USD \$

Ships Semi-KD = Knock Down (Needs some assembly)

- 1. Think through the configuration of Desk you require
- 2. Select the Codes of the individual items you need to achieve your configuration
- 3. Choose Finishes where appropriate: 'top' finishes / frame color / fabric color / acrylic color
- 4. Consider supporting product, screens, cable management and accessories

**FINISHES** 

# PAILO FINISHES – Standard Top Finishes – TFL (Edge 69)



Carini Walnut



Autumn



Strata Oak



Urban Maple



Highland Oak



Winter Oak



White



Light Gray



Denim



Clav

# **CONTRASTING EDGE BANDS** – For use on TFL (Edge 69) tops only



Ply Effect Edging



Silver Ply Effect Edging

### CONTRASTING EDGE BAND

All TFL (Edge 69) tops come with a matching edge band as standard.
Contrasting edge band can be specified.

Please contact customer service if you require a contrasting edge band.

**FINISHES FINISHES** 

## **PAILO FINISHES**

### **GLOBAL LAMINATES**



Fog



Diamond Black



Storm



Oiled Walnut



Millennium Oak



Ebony



Dark Chocolate



Fossil



Mouse



Sarum Gray



Brite White





Natural Ash



Smoky Brown Pear



Planked Coffee Oak

# **PAILO FINISHES**

### **EDGE FINISHES** – For use on Laminate (Edge 33) tops only



Clear (standard)

Ref Group Number 33



**LEG COLORS** 



Matte Clear Finish



Black Stain

### FRAME FINISHES



Black



White



Pistachio



Totally Orange



Peacock Blue

FINISHES

# PAILO FINISHES

VERTICAL CABLE RISER FABRICS



Black

